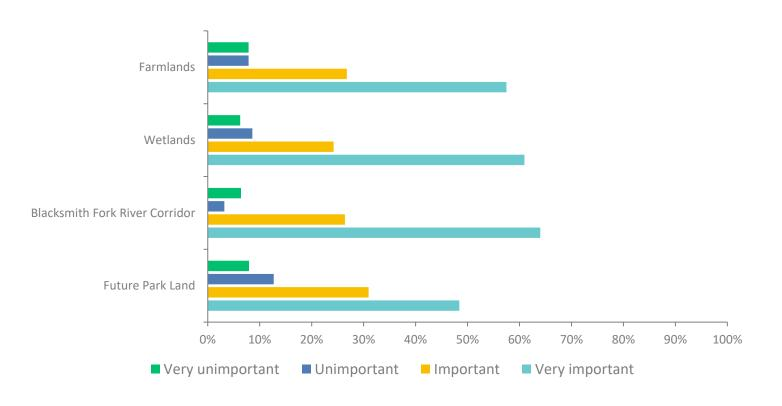
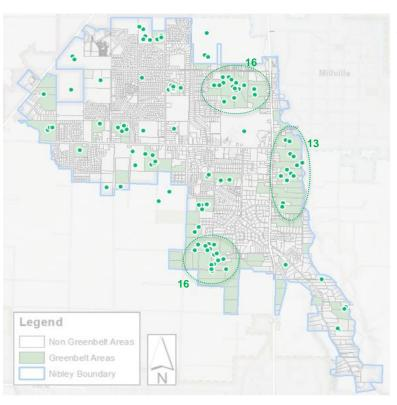
Q1: To retain the character of Nibley, which lands are important to you to preserve in their current state? Please think about the entire City.



Q2: Are there important areas in Nibley that you think should be preserved to retain Nibley's rural heritage? Please identify your <u>top pick</u> by clicking on it in the image below. Agricultural (greenbelt) areas are shaded green.

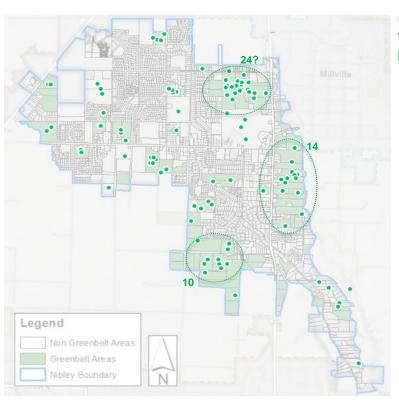
Answered: 121 Skipped: 7



(General areas with more than 10 picks are circled.)

Q4: Is there a second important area in Nibley that you think should be preserved to retain Nibley's rural heritage? Please identify your <u>second pick</u> by clicking on it in the image below. Agricultural (greenbelt) areas are shaded green.

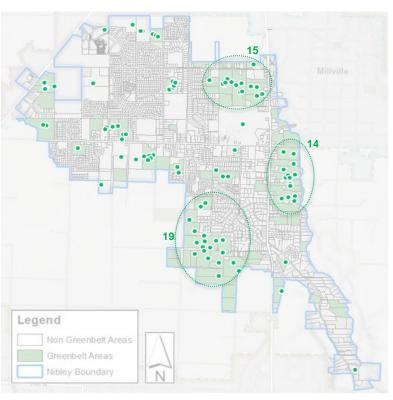
Answered: 113 Skipped: 15



(General areas with more than 10 picks are circled.)

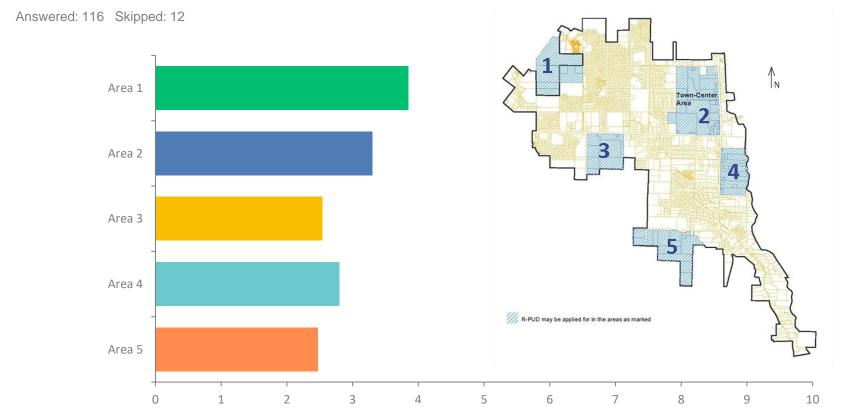
Q6: Is there a third important area in Nibley that you think should be preserved to retain Nibley's rural heritage? Please identify your <u>third pick</u> by clicking on it in the image below. Agricultural (greenbelt) areas are shaded green.

Answered: 98 Skipped: 30



(General areas with more than 10 picks are circled.)

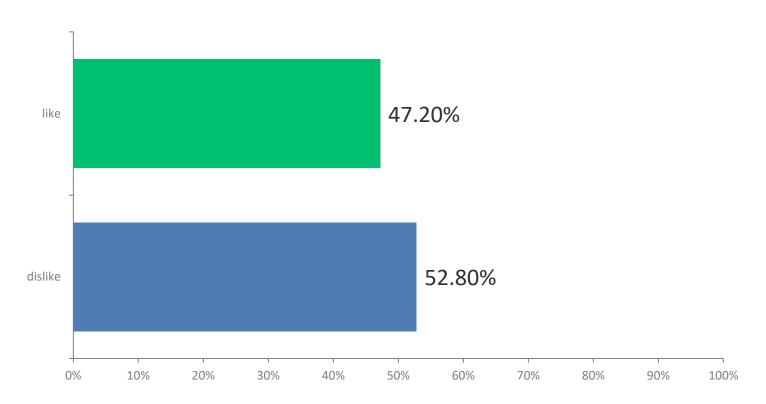
Q8: Rank the numbered areas identified on the map above from most to least appropriate to receive development density. (1 is most appropriate and rises to the top; 5 is least appropriate and falls to the bottom)



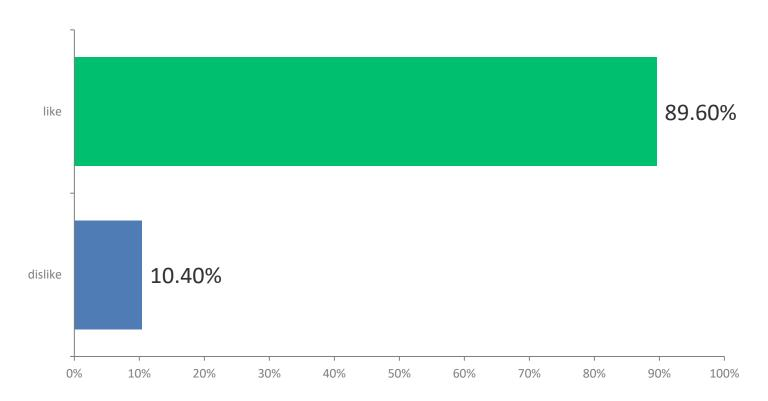
Q8: Rank the numbered areas identified on the map above from most to least appropriate to receive development density. (1 is most appropriate and rises to the top; 5 is least appropriate and falls to the bottom)

	1	2	3	4	5	TOTAL	WEIGHTE D AVERAGE
Area 1	<mark>51.30%</mark> 59	<mark>14.78%</mark> 17	15.65% 18	4.35% 5	13.91% 16	115	3.85
Area 2	<mark>23.01%</mark> 26	<mark>28.32%</mark> 32	18.58% 21	15.93% 18	14.16% 16	113	3.30
Area 3	4.39% 5	16.67% 19	30.70% 35	25.44% 29	22.81% 26	114	2.54
Area 4	7.89% 9	26.32% 30	22.81% 26	23.68% 27	19.30% 22	114	2.80
Area 5	13.27% 15	13.27% 15	11.50% 13	30.97% 35	30.97% 35	113	2.47

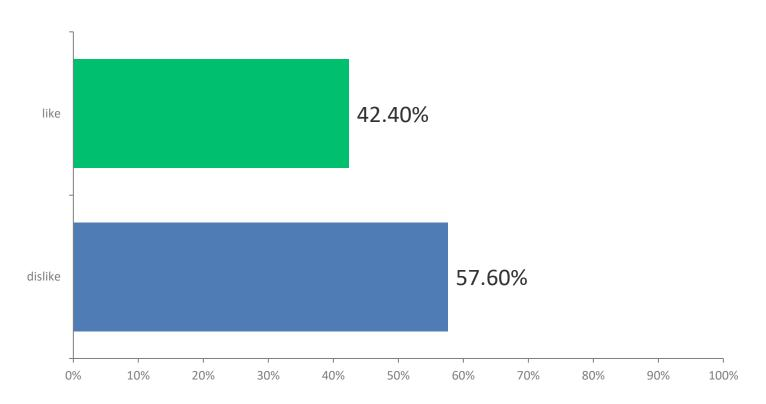
Q10: Mansion home option...like or dislike?



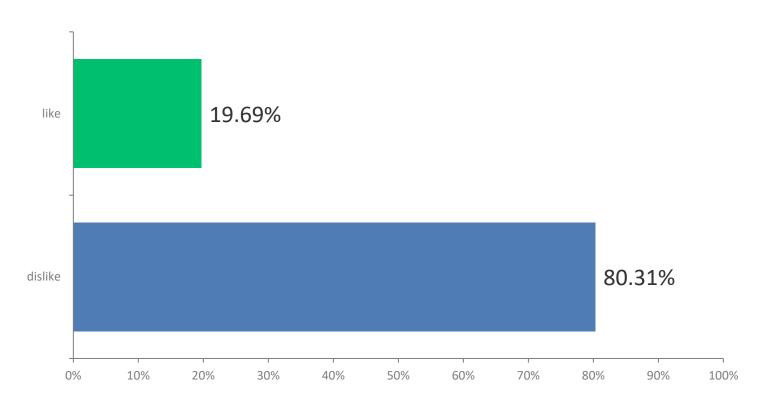
Q11: Smaller cottage or patio home...like or dislike?



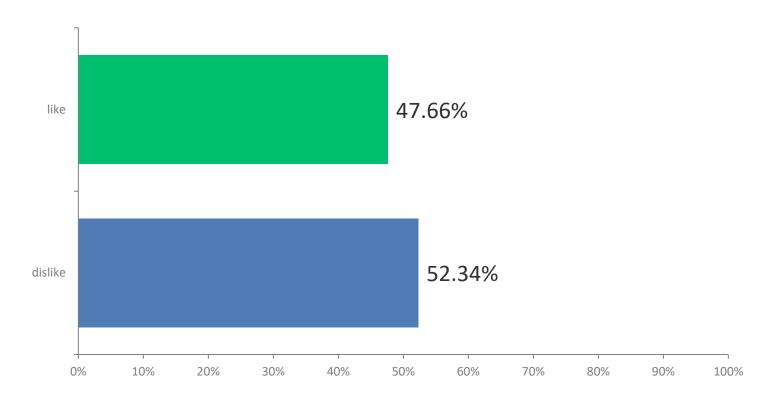
Q12: Condos focused around a court or garden...like or dislike?



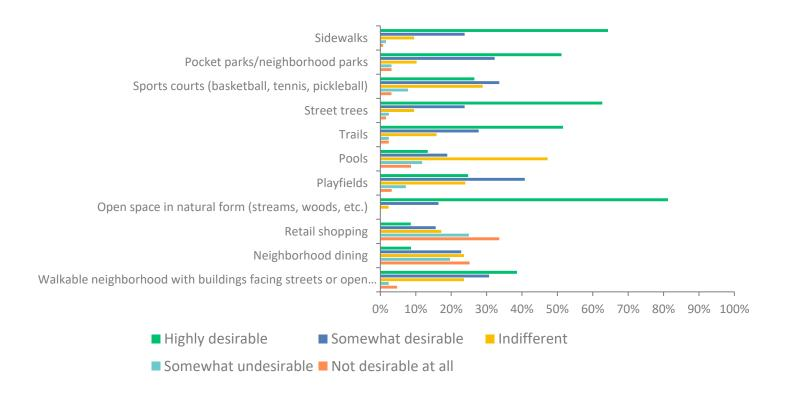
Q13: Small apartment complex (20 units or less)...like or dislike?



Q14: Homes on smaller lots...like or dislike?



Q15: Please rank the following development attributes:



Q17: Please explain what best describes you:

