ANNUAL BUDGET

For Fiscal Year 2014/2015





CITY OF NIBLEY, UTAH

FINAL BUDGET

Year Ended June 30, 2015

TABLE OF CONTENTS

	Page
Budget Message	1-3
Financial Oversight	4
Graphs:	
Nibley City Budget FY 2015	5
General Fund Revenue FY 2015	5
General Fund Department Expenditures FY 2015	6
General Fund Expenditures FY 2008 to FY 2015	6
Water Fund Expenses FY 2008 to FY 2015	7
Sewer Fund Expenses FY 2008 to FY 2015	7
Building Permits 2008 to 2013	8
Overall Fund Summary	9
General Fund Revenues Summary	10
General Fund Revenues	11-12
General Fund Expenditures By Department Summary	13
General Fund Expenditures By Department Detail	14-19
Municipal Building Authority	20
First Responder	21
Capital Projects	22
Water Operations	23
Water Operations Expenses Detail	24
Sewer Operations	25
Sewer Operations Expenses Detail	26
Storm Drain Operations	27
Storm Drain Operations Expenses Detail	28
Water Impact Fees	29
Parks Impact Fees	30
Sewer Impact Fees	31
Storm Drain Impact Fees	32
Road Impact Fees	33
Glossary	34-55

Nibley City Fiscal Year 2014-2015 Budget Message



June 12, 2014

Honorable Members of the Nibley City Council and Citizens of Nibley,

We are pleased to present the Mayor's Recommended Budget for Fiscal Year (FY) 2014-2015. This document is prepared for your review in anticipation of a public hearing and adoption of the budget in June.

We would like to thank all of Nibley City's financial team who helped with the budget. Many people spent a significant amount of time reviewing and preparing this budget document. We understand that our fiduciary responsibility to our residents is among our most sacred duties as public servants. Immediately following this budget message is a flow chart that gives a general overview of Nibley City Financial Oversight and roles members of the financial team in carrying out both budget management and the day-to-day financial operations of the City.

We maintain our conservative approach to the budgeting process; this budget reflects an effort to conservatively project revenues and simultaneously maximize the use of existing resources to maintain or increase levels of service.

We are pleased to report that we are in a strong financial position moving forward. We stand committed to managing the public's funds in ways that provide core services to our residents while maintaining consistency with the property tax rate and fees for City services. We are encouraged that, despite the small size of our City, we continue to show progress toward meeting departmental and citywide goals and initiatives.

The following paragraphs highlight key issues that have been addressed in the FY 14/15 Budget.

Conservative Revenue Growth

In what we hope is a continuing positive trend, we are estimating a slight increase in General Fund revenues in FY 14/15 attributable to growth in revenues from sales tax, as well as property tax due to new growth. Nibley City currently ranks 7th in the state for year-to-date sales tax growth. The city added new real estate value due and property tax revenue via construction of 68 new homes in calendar year 2013. We also issued 75 building permits for new homes between May 2013 and April 2014.

Franchise fees are stable overall or slightly increasing.

Revenues from court fines have declined somewhat recently due to a lower number of citations issued in recent months. This appears to be the result of staffing changes in the Sheriff's office. We expect the citation numbers and revenue to normalize after an adjustment period. The Mayor has requested increased public safety patrols on State Route 165 during commuting hours; this will result in safer streets and likely higher revenues.

1

06/06/2014

Maintaining Tax Levels and Assessing Fair and Reasonable Fees

Understanding the desire of our citizens to maintain consistency in their property tax rate, the FY 14/15 budget does not propose a property tax increase and includes only one rate increase for utility customers (a proposed 25 cent per month increase in the stormwater fee).

The City's consistent practice has been to adjust the property tax rate certified by the County up or down back to the historic rate of 0.001667. The County has released the certified tax rates at 0.001649, and the council intends to adopt this rate, which will be a tax cut for residents.

Grant Revenue

Other significant revenue changes for this year are related to grant revenues. Staff successfully pursued over \$500,000 in grant funding, with some still pending.

There was a larger than normal amount of RAPZ grant revenue received during FY 13/14, which accounted for three years' worth of awards that were used to build the new baseball field at Heritage Park. The city applied for these grant funds again for next year and expects to hear award results before this budget is finalized.

The city was also awarded \$186,000 from the Cache County Council of Governments last year for the 3200 South SR-165 realignment project. Those funds are anticipated to be spent during FY 14/15. In April 2014, staff applied for an additional \$200,000 under this grant program to assist with the 2600 South SR-165 signalization project. Results on that grant were made available in May and the city was awarded the full \$200,000. The City also expects to receive several additional smaller grants this fiscal year, including two \$10,000 requests from the Cache Metropolitan Planning organization and Community Impact Board to update the City's General Plan, and two grants from the Economic Development Corporation of Utah for business attraction and economic development training.

City staff also applied for funding from Cache County that is expected to be made available through a transfer of Land and Water Conservation Funds. Those funds are will be generated by the sale of park property the County owns in North Logan where a new high school is being built. The funds from the sale of that property must be used to develop park property elsewhere in the county. Nibley City requested funds, along with other cities, to be used at either the park property on Hollow Road, the property on 640 West or the property next to the new bridge on 2600 S.

Total FY 2015 General Fund revenues are expected to remain largely similar to FY 13/14.

Maintaining Core Services

As a community, we continue to place the highest of priorities on funding core municipal services to our 6,000 residents. As a result, please note that the FY 14/15 budget reflects the funding of programs and resources across all operating departments that will allow the city to increase or maintain all levels of service. Some key infrastructure projects for the city include:

 Increased street maintenance funds to at least \$225,000 per year to preserve infrastructure quality

2

- Sewer debt being repaid at more than twice the debt schedule
- Continued developments at city parks
- Funding project to build a new west-side well
- Completing master plans for the sewer and stormwater systems
- Relocation of Recycling Center

06/06/2014

Public Infrastructure Development

Continued maintenance and development of the city's utility infrastructure and transportation system remains a high priority. Included in this year's budget are ongoing monies for pavement maintenance for the city's road system, consistent with a maintenance schedule necessary to prevent the roads from deteriorating to the point where more expensive repairs might be necessary. Also, included in the budget are monies for the redesign of the 3200S/SR 165 intersection, as well as for signalization of the 2600S/SR165 intersection.

Qualified and Motivated Workforce

The ability to provide quality services to its residents is made possible by the city's qualified and motivated workforce. It has been the city's practice to adjust the employee pay scale by 2% annually as a cost of living adjustment. Many Nibley City employees also receive merit pay adjustments until they reach the top of their particular pay scale. The FY 2015 proposed budget also includes a COLA of 2% and accounts for increases in benefit payment amounts, including increased retirement contributions. Utah Retirement System contributions only increased slightly this year by just over 1%. Healthcare premiums have not increased due to the fact that city staff signed an early extension of the previous healthcare plan prior to the implementation of the Affordable Care Act. This froze the premiums at the previous rate.

Conclusion

In conclusion, we are excited about the future and the opportunities that exist for Nibley City moving forward. We are addressing the challenges created by our rapid growth in recent years, and we are poised to continue providing excellent service to our citizens. We appreciate the council, our dedicated workforce and the citizens we serve and pledge to continue working to continue to build Nibley City into one of the state's premier communities.

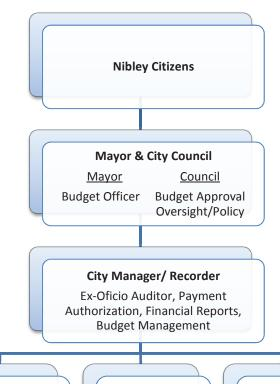
Respectfully Submitted,

Shaun Dustin Mayor

David Zook City Manager



Nibley City Financial Oversight



Public Works Director

PW Purchasing
PW Projects
Staffing
Infrastructure
Maintenance

Outside Accountant

Accounting
Transparency
Reporting
Bank
Reconciliation
Payroll
Budget Consulting

Financial Reports

Court Clerk

Court
Fines/Collections
Purchasing
Payroll Liason
Court Budget

Planner Accounts Payable

Salary/Benefits Analysis Development Fees

Accounting Clerk

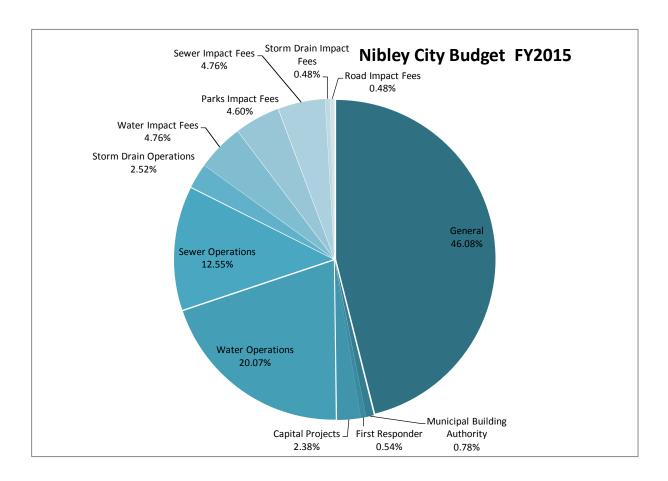
AP Assistant
Accounting
Budget Prep
Tax Refunds
Licensing Fees

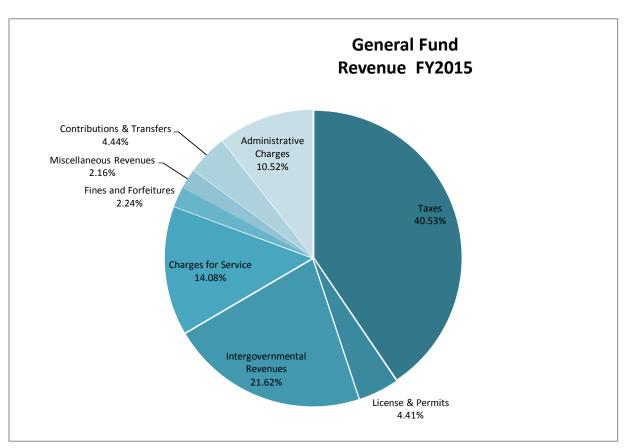
City Treasurer

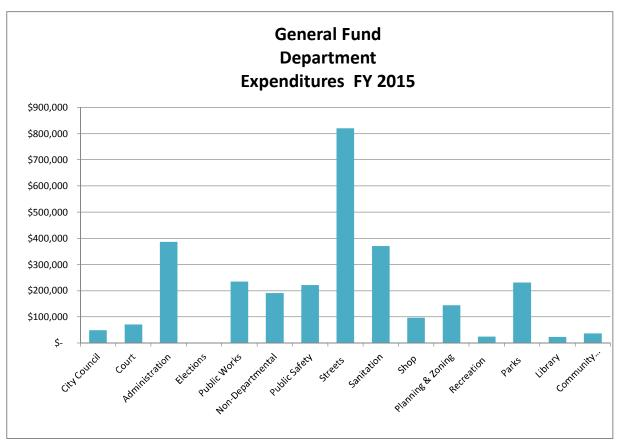
Accounts
Receivable
Utility Fees
Cash Receipting
Building Rental
Fees
Investments
Licensing Fees

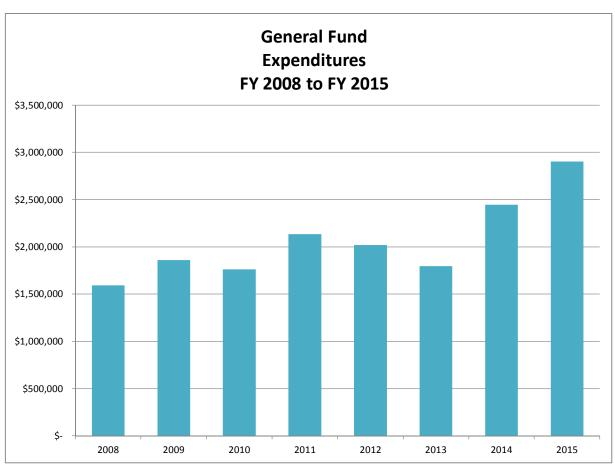
Outside Auditor

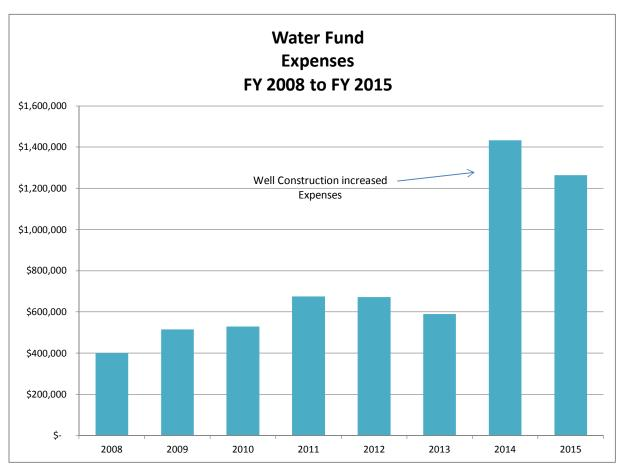
Annual City Audit

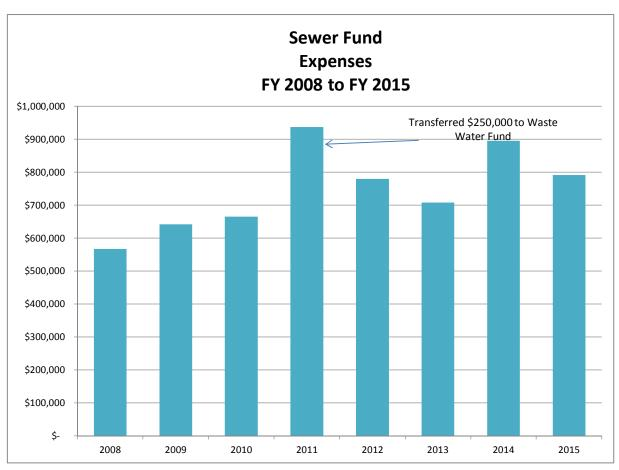


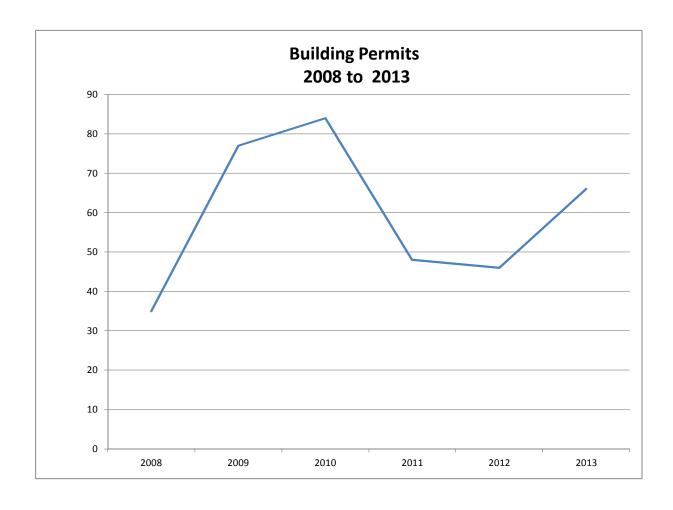












Nibley City Budget for FY 2015

Overall Fund Revenues Summary FY 2015

Nibley City - All Funds FY 2014/2015 Budget

NIBLEY Revenues	Account Number	Actual Year-to-date FY 2014	Estimated Budget FY 2014	Final Budget FY 2015
General	10	\$ 2,192,519	\$ 2,445,592	\$ 2,903,660
Municipal Building Authority	20	39,417	49,000	49,000
First Responder	24	27,378	33,700	34,330
Capital Projects	45	132,917	435,000	150,000
Water Operations	51	589,257	1,433,000	1,264,653
Sewer Operations	52	707,806	895,000	791,000
Storm Drain Operations	53	105,500	163,750	158,500
Water Impact Fees	55	130,350	300,000	300,000
Parks Impact Fees	56	257,100	820,000	290,000
Sewer Impact Fees	57	118,400	679,000	300,000
Storm Drain Impact Fees	58	11,950	112,000	30,000
Road Impact Fees	59	25,746	23,350	30,000
Total All Fund Revenues		\$ 4,338,340	\$ 7,389,392	\$ 6,301,143

General Fund Budget for FY 2015

General Fund Revenues Summary FY 2015

Nibley City - General Fund FY 2014/2015 Budget

NIBLEY Revenues	Account Number	Actual Estimated Year-to-date Budget FY 2014 FY 2014			Final Budget FY 2015		
Taxes	10-31-000	\$ 1,024,110	\$	1,049,443	\$	1,176,880	
License & Permits	10-32-000	116,562		88,000		128,000	
Intergovernmental Revenues	10-33-000	309,980		301,500		627,900	
Charges for Service	10-34-000	315,836		393,000		408,750	
Fines and Forfeitures	10-35-000	49,717		85,000		65,000	
Miscellaneous Revenues	10-36-000	89,904		61,300		62,575	
Contributions & Transfers	10-38-000	21,326		178,166		128,969	
Administrative Charges	10-39-000	265,084		289,183		305,586	
Total General Fund Revenues		\$ 2,192,519	\$	2,445,592	\$	2,903,660	

General Fund Budget for FY 2015

General Fund Revenues FY 2015

Nibley City - General Fund FY 2014/2015 Budget

Revenues	Account Number	Actual Year-to-date FY 2014		Estimated Budget FY 2014	Final Budget FY 2015
Taxes					
Property taxes	10-31-110	\$	341,961	\$ 327,443	\$ 329,380
Delinquent property taxes	10-31-120		22,121	7,000	30,000
Sales tax	10-31-130		429,635	475,000	550,000
Electricity franchise taxes	10-31-140		93,414	90,000	112,000
Telecom franchise taxes	10-31-141		35,436	32,000	37,000
Gas franchise taxes	10-31-142		59,060	65,000	70,000
Cable franchise taxes	10-31-143		13,669	15,000	18,500
Vehicle taxes	10-31-150		28,814	30,000	30,000
Restaurant taxes	10-31-160		-	8,000	-
Total Taxes		\$	1,024,110	\$ 1,049,443	\$ 1,176,880
Licenses and Permits					
Building permits	10-32-210	\$	100,882	\$ 70,000	\$ 110,000
Business licenses & fees	10-32-220		8,020	9,000	9,000
Animal licenses	10-32-250		7,660	9,000	 9,000
Total Licenses and Permits		\$	116,562	\$ 88,000	\$ 128,000
Intergovernmental Revenue					
Grant - County	10-33-320	\$	-	\$ 1,500	\$ -
Grant - State	10-33-321		-	-	12,000
Grant - Children's Theatre	10-33-322		2,000	-	1,500
Grant - EDCU	10-33-323		-	-	3,400
Grant - CCOG	10-33-324		-	-	386,000
Grant - CMPO	10-33-325		-	-	10,000
Grant - Economic development	10-33-341		-	-	-
Grant - CIB	10-33-345		-	-	10,000
Class "B&C" road funds	10-33-350		177,980	155,000	155,000
Grant - RAPZ	10-33-355		130,000	145,000	50,000
State Liquor allotment	10-33-360			 	
Total Intergovernmental		\$	309,980	\$ 301,500	\$ 627,900
Charges For Service					
Community center dispatch	10-34-410	\$	32,034	\$ 35,000	\$ 38,000
Planning and zoning fees	10-34-420		795	4,000	1,500
Development fees reimbursed	10-34-422		1,569	6,000	1,750
Application fee	10-34-426		120	-	-
Refuse collection charges	10-34-430		262,777	328,000	328,000
Soccer field use	10-34-440		980	3,000	3,000
County radio fee	10-34-441		-	-	19,000
Baseball program	10-34-442		9,948	8,000	8,000
Softball program	10-34-443		850	2,000	2,000
General parks & building fees	10-34-460		1,835	2,000	2,000
Community center rental	10-34-461		4,853	5,000	5,000
Variance request	10-34-681		75	 	 500
Total Charges for Service		\$	315,836	\$ 393,000	\$ 408,750

General Fund Revenues FY 2015 - Continued

Revenues-continued	Account Number		Actual ear-to-date FY 2014	Estimated Budget FY 2014	Final Budget FY 2015		
Fines and Forfeitures							
Fines	10-35-510	\$	49,717	\$ 80,000	\$	65,000	
Court Mendon	10-35-530		-	5,000		-	
Total Fines and Forfeitures		\$	49,717	\$ 85,000	\$	65,000	
Miscellaneous Revenue							
Interest earnings	10-36-610	\$	24,282	\$ 41,000	\$	28,500	
History book sales	10-36-612		15	, -	·	100	
Heritage days	10-36-660		1,614	5,000		6,000	
Youth council revenue	10-36-661		425	2,200		2,200	
Nibley royalty	10-36-662		1,127	1,000		1,000	
Surplus sale	10-36-670		45,688	-		-	
Ballfield Sponsorship	10-36-665		_	-		3,000	
Fuel tax	10-36-671		595	-		2,500	
Construction repair costs	10-36-684		-	3,000		-	
Damage to City property reimbursements	10-36-686		-	500		675	
Miscellaneous	10-36-690		12,297	4,000		12,500	
Land leases	10-36-691		1,681	3,000		3,000	
Tree board	10-36-693		2,080	1,000		2,500	
Beginnings Monument	10-36-694		100	-		-	
Ashbury infrastructure	10-36-695		-	-		-	
Recreation grant	10-36-800		-	600		600	
Total Miscellaneous Revenues		\$	89,904	\$ 61,300	\$	62,575	
Contributions & transfers							
Road impact fee	10-38-720	\$	21,326	\$ 23,350	\$	30,000	
Appropriate fund balance	10-38-890		, -	154,816		98,969	
Total Contributions & Transfers		\$	21,326	\$ 178,166	\$	128,969	
Administrative Charges							
Water	10-39-700	\$	121,486	\$ 132,530	\$	137,513	
Sewer	10-39-701		117,520	128,204		137,513	
Storm sewer	10-39-702		26,078	28,449		30,560	
Total Administrative Charges		\$	265,084	\$ 289,183	\$	305,586	
Total General Fund Revenues		\$	2,192,519	\$ 2,445,592	\$	2,903,660	
		<u> </u>	, , ,	 	<u> </u>	, ,	

General Fund Summary Expenditures FY 2015

Expenditures	Account Number	Actual Year-to-date FY 2014]	Estimated Budget FY 2014	Final Budget FY 2015		
City Council	10-41	\$ 30,655	\$	39,450	\$	48,900	
Court	10-42	49,923		66,800		71,700	
Administration	10-43	289,597		333,192		386,700	
Elections	10-47	3,313		4,000		-	
Public Works	10-48	153,439		212,500		235,020	
Non-Departmental	10-50	112,781		191,000		190,540	
Public Safety	10-54	179,132		192,733		222,085	
Streets	10-60	171,653		444,076		819,775	
Sanitation	10-62	311,711		361,000		371,000	
Shop	10-65	64,776		94,000		97,000	
Planning & Zoning	10-68	73,754		85,920		144,720	
Recreation	10-69	8,222		18,100		24,850	
Parks	10-70	312,891		342,220		231,770	
Library	10-71	19,470		23,000		23,000	
Community Development	10-75	 13,412		37,601		36,600	
Total General Fund Expenditures		\$ 1,794,729	\$	2,445,592	\$	2,903,660	
Surplus/(Deficit)		\$ 397,790	\$	-	\$	-	
Beginning Cash Balance (estimated) Reserves (Appropriation of Fund Balance)					\$	581,637 (98,969)	
Ending Cash Balance (estimated)					\$	482,668	

Mayor & City Council Detail Budget FY 2015

NIBLEY Expenses	Account Number	Yes	Actual ar-to-date TY 2014	stimated Budget FY 2014	Final Budget FY 2015
Salaries & wages	10-41-110	\$	21,000	\$ 25,200	\$ 30,000
Employee benefits	10-41-130		1,606	1,950	2,900
Travel	10-41-230		4,332	8,000	8,000
Office supplies	10-41-240		187	-	-
Telephone	10-41-280		-	-	4,500
Education & training	10-41-330		3,360	3,000	3,000
Departmental expenditures	10-41-400		111	800	-
Mayor discretionary	10-41-620		59	500	500
Total Mayor & City Council Expenditures		\$	30,655	\$ 39,450	\$ 48,900

Court Detail Budget FY 2015

Expenses	Account Number	Yea	Actual Estimated Year-to-date Budget FY 2014 FY 2014		Final Budget FY 2015	
Salaries & wages	10-42-110	\$	27,064	\$	36,000	\$ 36,300
Employee benefits	10-42-130		9,024		7,500	11,300
Travel	10-42-230		2,380		1,500	2,000
Office supplies	10-42-240		684		1,700	1,000
Equipment maintenance	10-42-250		-		-	-
Prosecution	10-42-311		6,050		7,000	7,000
Contract services	10-42-320		1,310		6,600	6,600
Education & training	10-42-330		150		1,500	2,000
Department expenditures	10-42-400		1,309		-	-
Mendon Court	10-42-600		-		2,500	2,500
Bailiff services	10-42-610		1,689		2,500	3,000
Miscellaneous	10-42-620		263		-	-
Capital outlay	10-42-740		-		-	-
Total Court Expenditures		\$	49,923	\$	66,800	\$ 71,700

Administration Detail Budget FY 2015

NIBLEY Expenses	Account Number	Actual Year-to-date FY 2014	Estimated Budget FY 2014	Final Budget FY 2015
Salaries & wages	10-43-110	\$ 141,678	\$ 205,000	\$ 235,000
Employee benefits	10-43-110	43,325	54,000	67,000
Travel	10-43-230	*	*	9,000
		8,360	8,000	9,000
Office suuplies	10-43-240	11,684	-	-
Equipment maintenance	10-43-250	2,085	-	-
Utiliites	10-43-270	8,812	-	-
Telephone	10-43-280	838	750	2,200
Memberships & dues	10-43-300	3,857	4,000	4,000
Professional services	10-43-310	10,536	8,000	25,000
Legal expense	10-43-311	9,060	11,000	11,000
Education & training	10-43-330	2,978	4,000	5,000
Economic development	10-43-341	-	-	8,500
Department expenditures	10-43-400	25,217	38,442	20,000
Bank charges	10-43-440	19,693	-	-
Miscellaneous supplies	10-43-610	-	-	-
Capital outlay	10-43-740	1,474	-	-
Total Administration Expenditures	14	\$ 289,597	\$ 333,192	\$ 06/06/2386,4700

Elections Detail Budget FY 2015

Expenses	Account Number	Actual Year-to-date FY 2014		I	stimated Budget Y 2014		Final Budget FY 2015
Professional services Total Elections Expenditures	10-47-310	\$ \$	3,313 3,313	\$ \$	4,000 4,000	\$ \$	<u>-</u>

Public Works Detail Budget FY 2015

NIBLEY Expenses	Account Number	Ye	Actual Estimated Year-to-date Budget FY 2014 FY 2014		Final Budget FY 2015	
Salaries & wages	10-48-110	\$	88,778	\$	96,500	\$ 130,600
Employee benefits	10-48-130		16,429		27,000	46,000
Travel	10-48-230		729		1,500	1,500
Office supplies	10-48-240		403		800	800
River repair	10-48-257		14,916		40,000	40,000
Telephone	10-48-280		440		1,000	1,920
Professional services	10-48-310		-		500	500
Legal expense	10-48-311		-		500	500
Education & training	10-48-330		3,702		3,000	3,000
Software	10-48-370		1,200		1,200	1,200
Department expenditures	10-48-400		531		-	1,500
Engineering expense	10-48-514		-		500	7,500
Capital outlay - equipment	10-48-740		26,311		40,000	-
Total Public Works Expenditures		\$	153,439	\$	212,500	\$ 235,020

Non-Departmental Detail Budget FY 2015

NIBLEY Expenses	Account Number	Yea	Actual ar-to-date Y 2014	Estimated Budget FY 2014		Final Budget FY 2015
Stamps	10-50-243	\$	7,383	\$ 2,000	\$	2,000
Utility Billing Postage	10-50-245		-	-		6,500
Office supplies	10-50-240		_	20,000		14,000
Equipment maintenance	10-50-250		_	3,000		3,000
Utilities	10-50-270		-	8,000		9,840
Telephone/internet	10-50-280		3,845	6,000		6,000
Bank charges	10-50-440		-	15,000		22,000
Insurance expense	10-50-510		38,272	60,000		60,000
Building lease	10-50-511		39,417	43,000		43,000
ULCT	10-50-512		2,282	-		-
Engineering expense	10-50-514		10,489	15,000		1,500
Emergency account	10-50-515		-	-		-
Web administration & design	10-50-517		1,160	3,700		3,700
Information technology	10-50-518		3,181	8,000		8,000
Community center	10-50-520		1,311	300		500
Newsletter	10-50-530		5,441	2,000		5,500
Health benefits	10-50-525		-	-		-
Computer upgrades	10-50-741		-	5,000		5,000
Transfer to Capital projects	10-50-910		_	-		-
Contingency	10-50-999		_	-		-
Total Non-Departmental Expenditures		\$	112,781	\$ 191,000	\$	190,540

Public Safety Detail Budget FY 2015

NIBLEY Expenses	Account Number	Ye	Actual ar-to-date FY 2014				Final Budget FY 2015
Salaries & wages	10-54-110	\$	22,331	\$	30,000	\$	30,000
Employee benefits	10-54-130		1,715		2,300		2,300
Sheriff contract services	10-54-320		47,122		50,000		53,300
Liquor law enforcement	10-54-331		-		-		-
Fire protection	10-54-340		38,067		37,000		40,785
First response	10-54-350		19,933		19,933		20,000
Animal control	10-54-360		14,968		15,500		16,700
Communication center	10-54-440		34,996		38,000		40,000
County radio fee	10-54-441		-		-		19,000
Miscellaneous	10-54-610		-		-		-
Capital outlay	10-54-740		-		-		-
Transfer to EMS fund	10-54-745		-		-		-
Total Public Safety Expenditures		\$	179,132	\$	192,733	\$	222,085

Streets Detail Budget FY 2015

Expenses	Account Number	Actual Year-to-date FY 2014		Estimated Budget FY 2014		Final Budget FY 2015
Salaries & wages	10-60-110	\$	31,925	\$	44,000	\$ 52,400
Employee benefits	10-60-130		10,820		16,500	19,800
Travel	10-60-230		916		500	1,000
Office supplies	10-60-240		-		100	275
Uniforms	10-60-247		1,414		-	1,250
Maintenance	10-60-250		23,466		32,000	32,000
Supplies	10-60-260		1,250		-	1,250
Utilities - crossing lights	10-60-270		247		1,500	1,500
Utilities - street lights	10-60-275		35,947		34,100	39,600
Telephone	10-60-280		338		500	500
Professional services	10-60-310		-		500	500
Legal expense	10-60-311		-		500	500
Education & training	10-60-330		326		500	500
Snow removal	10-60-450		11,759		14,000	16,200
Class "B&C" roads	10-60-500		-		-	-
Engineering expense	10-60-514		203		500	500
Sidewalk projects	10-60-590		-		15,000	31,000
Road maintenance	10-60-610		33,625		225,000	225,000
Landscape projects	10-60-616		6,975		7,000	-
Ashbury developments	10-60-617		2,442		41,876	-
HWY 165/3200 S Redesign	10-60-618		-		-	186,000
Right of way acquisition 2600 S	10-60-619		-		-	10,000
HWY 165/2600 Contribution	10-60-620		-		-	200,000
Capital outlay - improvements	10-60-730		-		-	-
Capital outlay - equipment	10-60-740		10,000		10,000	 -
Total Streets Expenditures		\$	171,653	\$	444,076	\$ 819,775

Sanitation Detail Budget FY 2015

NIBLEY Expenses	Account Number	Actual Estimated Year-to-date Budget FY 2014 FY 2014		Final Budget FY 2015	
Professional services	10-62-310	\$ -	\$	500	\$ 500
Refuse collection services	10-62-320	311,602		340,000	350,000
Recycle site upgrade	10-62-322	109		20,000	20,000
Engineering expense	10-62-514	-		500	500
Total Sanitation Expenditures		\$ 311,711	\$	361,000	\$ 371,000

Shop Detail Budget FY 2015

NIBLEY Expenses	Account Number	Yea	Actual ar-to-date 'Y 2014	-to-date Budget		Final Budget FY 2015
Vehicle repair	10-65-250	\$	27,415	\$	25,000	\$ 28,000
Vehicle fuel	10-65-251		28,445		48,000	48,000
Maintenance	10-65-260		2,484		12,000	12,000
Utilities	10-65-270		6,042		9,000	9,000
Capital outlay	10-65-740		-		-	-
Miscellaneous	10-65-750		390		-	-
Total Shop Expenditures		\$	64,776	\$	94,000	\$ 97,000

Planning & Zoning Detail Budget FY 2015

Expenses	Account Number	Yea	Actual nr-to-date IY 2014	Estimated Budget FY 2014	Final Budget FY 2015
Salaries & wages	10-68-110	\$	44,937	\$ 57,000	\$ 67,000
Employee benefits	10-68-130		12,881	18,000	21,000
Travel	10-68-230		780	1,500	1,500
Office supplies	10-68-240		224	500	500
Telephone	10-68-280		900	720	720
Professional services	10-68-310		-	500	500
Legal expenses	10-68-311		4,913	500	2,000
Education & training	10-68-330		1,225	1,500	1,500
Department expenditures	10-68-400		1,257	-	500
Engineering expense	10-68-514		2,266	1,500	15,000
County planning assessment	10-68-621		4,371	4,200	4,500
Planning studies	10-68-622		-	 -	30,000
Total Planning & Zoning Expenditures		\$	73,754	\$ 85,920	\$ 144,720

Recreation Detail Budget FY 2015

NIBLEY Expenses	Account Number	Yea			Year-to-date Budget		Budget		Final Budget FY 2015
Salaries & wages	10-69-110	\$	2,108	\$	4,000	\$	4,200		
Employee benefits	10-69-130		162		350		350		
Travel	10-69-230		693		-		1,500		
Recreation programs	10-69-248		1,257		1,000		3,200		
Movie in the park	10-69-249		1,215		1,250		2,500		
Halloween bonanza	10-69-250		598		500		600		
Education & training	10-69-330		270		-		1,500		
Adult leagues	10-69-508		-		1,000		1,000		
Baseball program	10-69-510		1,688		8,000		8,000		
Softball program	10-69-511		231		2,000		2,000		
Total Recreation Expenditures		\$	8,222	\$	18,100	\$	24,850		

Parks Detail Budget FY 2015

Expenses	Account Number	Ye	Actual ar-to-date FY 2014	Estimated Budget FY 2014	Final Budget FY 2015
Salaries & wages	10-70-110	\$	86,359	\$ 98,500	\$ 90,700
Employee benefits	10-70-130		35,106	24,000	27,200
Travel	10-70-230		13	1,000	1,000
Office supplies	10-70-240		92	1,000	1,000
Uniforms	10-70-247		1,277	-	1,000
Equipment\maintenance	10-70-250		36,782	45,000	45,000
Utilities	10-70-270		4,740	5,000	6,650
Telephone	10-70-280		555	720	720
Education & training	10-70-330		350	1,000	1,000
Ballfield sponsorship	10-70-415		-	-	1,000
Neighborhood park 250 West	10-70-630		5,900	7,000	-
Morgan Farm	10-70-695		-	4,000	4,000
Nibley park storm water pipe	10-70-700		-	-	2,500
Capital outlay - equipment	10-70-740		8,800	10,000	-
Transfer to capital improvements fund	10-70-910		132,917	145,000	50,000
Total Parks Expenditures		\$	312,891	\$ 342,220	\$ 231,770

Library Detail Budget FY 2015

NIBLEY Expenses	Account Number	Actual Year-to-date FY 2014		Estimated Budget FY 2014			Final Budget FY 2015
Library Total Library Expenditures	10-71-480	\$ \$	19,470 19,470	<u>\$</u>	23,000 23,000	\$ \$	23,000 23,000

18

06/06/2014

Community Development Detail Budget FY 2015

NIBLEY Expenses	Account Number	Yea	Actual r-to-date Y 2014	Estimated Budget FY 2014		Final Budget FY 2015
Hyrum senior center	10-75-650	\$	-	\$ -	\$	1,000
Wildlife expenses	10-75-652		75	300		300
Beginnings monument	10-75-653		-	1,000		1,000
Tree board expenses	10-75-655		42	300		300
Heritage days	10-75-660		5,310	20,000		20,000
Children's theatre	10-75-661		_	3,500		3,500
Youth council	10-75-662		4,103	5,500		5,500
Scarecrow festival	10-75-663		939	1,000		1,000
Nibley royalty	10-75-664		769	1,000		1,000
Easter egg hunt	10-75-665		2,025	2,500		2,500
Fair booth	10-75-666		-	1,000		-
Parade float	10-75-668		_	1,000		1,000
Christmas/nativity	10-75-669		149	501		500
Total Community Development Expenditures		\$	13,412	\$ 37,601	\$	36,600

Municipal Building Authority Budget for FY 2015

Municipal Building Authority FY 2014/2015 Budget

Revenues	Account Number	Actual Year-to-date FY 2014]	Estimated Budget FY 2014	Final Budget FY 2015		
Interest subsidy	20-30-400	\$ -	\$	6,000	\$	6,000	
Lease (Nibley GF contribution)	20-30-500	39,417		43,000		43,000	
Appropriation of fund balance	20-30-611	-		-		-	
Total Revenues		\$ 39,417	\$	49,000	\$	49,000	

NIBLEY Expenditures	Account Number	Actual FY 2013	Estimated Budget FY 2014		Final Budget FY 2015	
Miscellaneous services	20-40-620	\$ 10		1,000	\$ 1,000	
Depreciation	20-40-650	-		-	-	
Reserves	20-40-699	-		-	5,000	
Debt service	20-40-810	49,400		48,000	43,000	
Total Capital Expenditures		\$ 49,410	\$	49,000	\$ 49,000	
Surplus/(Deficit)		\$ (9,993)	\$	-	\$ -	
Beginning Cash Balance (estimated) Reserves (Appropriation of Fund Balance)					\$ 345 5,000	
Ending Cash Balance (estimated)					\$ 5,345	

First Responder Fund Budget for FY 2015

First Responder Fund FY 2014/2015 Budget

NIBLEY Revenues	Account Number	Actual Estimated Year-to-date Budget FY 2014 FY 2014				Final Budget FY 2015
Cache County grants	24-36-321	\$ 2,594	\$	2,500	\$	2,500
State grants	24-36-322	4,851		5,350		5,350
Nibley contribution	24-36-601	19,933		19,407		20,000
Millville contribution	24-36-602	-		6,243		6,280
Interest	24-36-610	-		-		-
Transfer from General Fund	24-36-680	-		-		-
Miscellaneous	24-36-680	-		200		200
Appropriate Fund Balance	24-36-690	-		-		-
Total Revenues		\$ 27,378	\$	33,700	\$	34,330

NIBLEY Expenditures	Account Number	Actual Year-to-date FY 2014	1	stimated Budget 'Y 2014	Final Budget FY 2015
Salaries & wages	24-40-110	\$ 6,491		6,500	6,500
Employee benefits	24-40-130	497		1,000	1,000
Travel	24-40-230	1,622		3,300	3,300
Office supplies	24-40-240	-		200	200
Equipment supplies & maintenance	24-40-244	4,257		4,500	8,900
Uniforms	24-40-247	611		1,000	2,000
Vehicle repair	24-40-251	-		500	2,100
Vehicle fuel	24-40-253	700		3,600	2,000
Education and training	24-40-330	2,768		5,500	5,500
Insurance	24-40-510	-		2,000	2,000
Departments expenditures	24-40-400	736		5,600	-
Capital outlay	24-40-740	-		-	-
Reserves	24-40-799	 -		-	 830
Total Capital Expenditures		\$ 17,682	\$	33,700	\$ 34,330
Surplus/(Deficit)		\$ 9,696	\$	-	\$ -
Beginning Cash Balance (estimated)					\$ 29,990
Reserves (Appropriation of Fund Balance) Ending Cash Balance (estimated)					\$ 830 30,820

Capital Projects Fund Budget for FY 2015

Nibley City - Capital Projects Fund FY 2014/2015 Budget

NIBLEY Revenues	Account Number		Year-to-date Bu		Estimated Budget FY 2014		Final Budget FY 2015
Interest	45-38-610	\$	_	\$	_	\$	_
	45-38-631	Ψ		Ψ		Ψ	
Transfer from Park impact fee	43-36-031		-		-		-
Appropriated fund balance	45-39-910		-		-		15,000
Transfer from General Fund	45-38-700		132,917		580,000		50,000
Total Revenues		\$	132,917	\$	580,000	\$	65,000

Account Number	Actual Year-to-date FY 2014		Estimated Budget FY 2014			Final Budget FY 2015
45-40-701	\$	-		-	\$	_
45-40-706		110,116		130,000		50,000
45-40-732		10,504		15,000		_
45-40-733		-		15,000		15,000
45-40-760		52		-		-
45-40-999		-		420,000		-
	\$	120,672	\$	580,000	\$	65,000
	\$	12,245	\$	-	\$	-
					\$	820,958
					•	(15,000 805,958
	Number 45-40-701 45-40-706 45-40-732 45-40-733 45-40-760	Number 45-40-701 \$ 45-40-706 45-40-732 45-40-733 45-40-760 45-40-999	Number FY 2014 45-40-701 \$ - 110,116 45-40-732 10,504 45-40-733 - 52 45-40-760 52 \$ 120,672	Number FY 2014 45-40-701 \$ - 110,116 45-40-732 10,504 45-40-733 45-40-760 45-40-999 52 \$ 120,672 \$	Number FY 2014 FY 2014 45-40-701 \$ - - 45-40-706 110,116 130,000 45-40-732 10,504 15,000 45-40-733 - 15,000 45-40-760 52 - 45-40-999 - 420,000 \$ 120,672 \$ 580,000	Number FY 2014 FY 2014 I 45-40-701 \$ \$ \$ \$ \$ \$ \$ \$ \$ \$ \$ \$ \$ \$ \$ \$ \$ \$ \$ \$ \$

Water Utility Operations Fund Budget for FY 2015

Nibley City - Water Utility FY 2014/2015 Budget

Revenues	Account Number	Actual Year-to-date FY 2014	Estimated Budget FY 2014	Final Budget FY 2015	
Miscellaneous					
Miscellaneous	51-36-610	\$ -	\$ 5,000	\$	1,500
Water share rents	51-36-692	-	-		100
Water collar fee	51-36-694	4,450	-		5,000
Total Miscellaneous Revenues		\$ 4,450	\$ 5,000	\$	6,600
Utility Revenue					
Appropriate fund balance	51-37-601	\$ -	\$ 655,000	\$	577,553
Interest earned	51-37-610	-	5,000		5,000
Miscellaneous	51-37-690	400	45,000		-
Water charges	51-37-710	516,134	550,000		600,000
Connection fees	51-37-750	42,230	35,000		45,500
Penalties	51-37-780	26,043	28,000		30,000
Trans from development fund	51-37-792	-	110,000		-
Bond proceeds	51-37-794	-	-		-
Total Utility Revenue		\$ 584,807	\$ 1,428,000	\$	1,258,053
Total Utility Fund Revenues		\$ 589,257	\$ 1,433,000	\$	1,264,653

NIBLEY Expenses	Account Number	Actual Year-to-date FY 2014		Estimated Budget FY 2014	Final Budget FY 2015	
Water operating	51-40-000	\$ 279,956	\$	376,000	\$	391,140
Capital outlay improvements	51-40-730	46,235		75,000		-
Capital outlay equipment	51-40-740	129,412		130,000		-
Well construction	51-40-746	-		641,000		641,000
Debt service	51-40-810	63,440		79,000		95,000
Reserves	51-40-850	-		-		-
Administrative charge	51-40-910	121,486		132,000		137,513
Total Utility Fund Expenses		\$ 640,529	\$	1,433,000	\$	1,264,653
Surplus/(Deficit)		\$ (51,272)	\$	-	\$	-
Beginning Cash Balance (estimated) Reserves (Appropriation of Fund Balance)					\$	1,041,458 (577,553)
Ending Cash Balance (estimated)					\$	463,905

Water Fund Detail Budget FY 2015

Expenses	Account Number	Actual Year-to-date FY 2014		Estimated Budget FY 2014	Final Budget FY 2015		
Salaries & wages	51-40-110	\$	82,097	\$ 101,000	\$	111,300	
Employee benefits	51-40-130		30,165	35,000		48,900	
Travel	51-40-230		1,210	1,500		1,500	
Office supplies	51-40-240		160	500		500	
Blue stake fees	51-40-243		252	-		-	
Uniforms	51-40-247		1,202	-		1,000	
Parts & supplies	51-40-245		-	-		-	
Water meters	51-40-249		36,040	48,000		48,000	
Repairs - vehicle	51-40-250		4,511	10,000		-	
Maintenance - general	51-40-255		30,606	60,000		60,000	
Utilities	51-40-270		52,503	67,000		67,000	
Telephone	51-40-280		1,200	1,500		1,440	
Dues & memberships	51-40-300		593	1,000		1,000	
Professional services	51-40-310		-	1,000		1,000	
Education & training	51-40-330		793	1,500		1,500	
Water share assessments	51-40-335		7,128	15,000		15,000	
Water testing	51-40-442		5,674	3,000		3,000	
Water shares	51-40-443		25,822	25,000		25,000	
Engineering expense	51-40-514		-	5,000		5,000	
Depreciation	51-40-650		-	-		-	
Capital outlay improvements	51-40-730		46,235	75,000		25,000	
Capital outlay equipment	51-40-740		129,412	130,000		-	
Well construction	51-40-746			641,000		641,000	
Capital outlay special projects	51-40-750		-	-		-	
Debt service	51-40-810		63,440	64,000		80,000	
Key bank bond	51-40-815		-	-		-	
Debt service interest	51-40-820		-	15,000		15,000	
Administrative charge	51-40-910		121,486	 132,000		137,513	
Total Water Fund expenses		\$	640,529	\$ 1,433,000	\$	1,289,653	

Sewer Utility Operations Fund Budget for FY 2015

Nibley City - Sewer Fund FY 2014/2015 Budget

Revenues	Account Number	Actual Year-to-date FY 2014	Estimated Budget FY 2014	Final Budget FY 2015
CIB Grant	52-38-345	\$ -	\$ 35,000	\$ 35,000
Millville reimbursement	52-38-550	12,281	8,000	8,000
Appropriate fund balance	52-38-601	-	110,000	-
Interest	52-38-610	-	6,000	3,000
Miscellaneous	52-38-690	900	36,000	1,000
Sewer manhole collar fee	52-38-694	_	-	4,000
Sewer service fees	52-38-710	694,625	700,000	740,000
Total Revenues		\$ 707,806	\$ 895,000	\$ 791,000

Expenses	Account Number	Actual Year-to-date FY 2014		Estimated Budget FY 2014	Final Budget FY 2015	
Operating charges	52-72-000	\$	274,417	\$ 403,600	\$	430,780
Capital outlay improvements	52-72-730		41,855	190,000		30,000
Capital outlay equpment	52-72-740		117,160	-		-
Sewer construction	52-72-750		50,000	50,000		-
Debt service	52-72-810		120,000	120,000		120,000
Reserves	52-72-850		-	-		72,707
Administrative charge	52-72-910		117,520	128,024		137,513
Transfer to capital projects	52-72-911		-	3,376		-
Total Capital Expenses		\$	720,952	\$ 895,000	\$	791,000
Surplus/(Deficit)		\$	(13,146)	\$ -	\$	-
Beginning Cash Balance (estimated)					\$	907,692
Reserves (Appropriation of Fund Balance)						72,707
Ending Cash Balance (estimated)					\$	980,399

Sewer Fund Detail Budget FY 2015

NIBLEY Expenses	Account Number	Actual Year-to-date FY 2014		Estimated Budget FY 2014	Final Budget FY 2015
-					
Salaries & wages	52-72-110	\$	37,141	\$ 46,000	\$ 48,500
Employee benefits	52-72-130		13,751	16,500	18,000
Travel	52-72-230		614	1,000	1,000
Blue stake fees	52-72-243		308	-	-
Maintenance	52-72-255		8,552	60,000	60,000
Utilities	52-72-270		8,980	7,500	11,000
Waste water treatment Logan	52-72-275		203,795	234,000	234,000
Telephone	52-72-280		525	800	480
Education & training	52-72-330		105	1,000	1,000
Administration	52-72-410		-	-	-
Dues & memberships	52-72-300		493	300	300
Legal expense	52-72-411		153	500	500
Engineering expense	52-72-514		-	5,000	5,000
Miscellaneous	52-72-610		-	-	-
Depreciation	52-72-630		-	-	-
Debt service reserves	52-72-635		-	1,000	1,000
Sewer reserve fund	52-72-636		-	20,000	20,000
Repair & replace fund	52-72-637		-	10,000	10,000
South end sewer study	52-72-700		-	-	20,000
Capital outlay improvements	52-72-730		41,855	70,000	30,000
Capital outlay equipment	52-72-740		117,161	120,000	_
Sewer construction	52-72-750		50,000	50,000	_
Debt service	52-72-810		120,000	120,000	120,000
Administrative charge	52-72-910		117,520	128,024	137,513
Transfer to capital projects	52-72-911		-	3,376	-
Reserves	52-72-911		-	-	72,707
Total Sewer Fund expenses		\$	720,953	\$ 895,000	\$ 791,000

Storm Drain Utility Operations Fund Budget for FY 2015

Nibley City - Storm Drain Fund FY 2014/2015 Budget

Revenues	Account Number	Actual Year-to-date FY 2014	Sstimated Budget FY 2014	Final Budget FY 2015
CIB Grant	53-37-345	\$ -	\$ 27,500	\$ 27,500
Storm water inspection fee	53-37-411	950	5,000	5,000
Appropriate fund balance	53-37-601	-	15,750	-
Interest	53-37-610	-	500	500
Storm water manhole fee	53-37-694	-	-	2,000
Storm water service fee	53-37-710	104,550	115,000	123,500
Total Revenues		\$ 105,500	\$ 163,750	\$ 158,500

Expenses	Account Number	Actual Year-to-date FY 2014		Estimated Budget FY 2014		Final Budget FY 2015	
Operating charges	53-40-000	\$	51,639	\$	70,300	\$	83,780
Capital outlay - improvements	53-40-730		31,695		55,000		30,000
Capital outlay - equipment	53-40-740		10,000		10,000		-
Reserves	53-40-850		-		-		14,160
Administrative charge	53-40-910		26,078		28,450		30,560
Total Capital Expenses		\$	119,412	\$	163,750	\$	158,500
Surplus/(Deficit)		\$	(13,912)	\$	-	\$	-
Beginning Cash Balance (estimated)						\$	140,093
Reserves (Appropriation of Fund Balance)							14,160
Ending Cash Balance (estimated)						\$	154,253

Storm Drain Fund Detail Budget FY 2015

Expenses	Account Number	Ye	Actual Estimated Year-to-date Budget FY 2014 FY 2014		Final Budget FY 2015	
Salaries & wages	53-40-110	\$	27,192	\$	35,000	\$ 42,000
Employee benefits	53-40-130		10,457		16,000	19,000
Travel	53-40-230		-		500	500
Maintenance	53-40-255		4,108		16,000	16,000
Canal maintenance	53-40-260		-		-	3,500
Telephone	53-40-280		488		500	480
Professional services	53-40-310		9,344		1,800	1,800
Engineering expense	53-40-311		-		-	-
Departmental expenditures	53-40-400		-		-	-
Education & training	53-40-330		50		500	500
Depreciation	53-40-650		-		-	-
Capital outlay improvements	53-40-730		31,695		55,000	30,000
Capital outlay equipment	53-40-740		10,000		10,000	-
Administrative charge	53-40-910		26,078		28,450	30,560
Reserves	53-40-999		-		-	14,160
Total Storm Drain Fund expenses		\$	119,412	\$	163,750	\$ 158,500

Water Impact Fees Budget for FY 2015

Nibley City - Water Impact Fees FY 2014/2015 Budget

Revenues	Account Number	Actual Year-to-date FY 2014		Estimated Budget FY 2014		Final Budget FY 2015	
CIB Grant	55-37-345	\$ -	\$	-	\$	-	
Appropriation of fund balance	55-37-601	-		200,000		170,000	
Interest earnings	55-37-610	-		-		-	
Water impact fees	55-37-790	130,350		100,000		130,000	
Total Revenues		\$ 130,350	\$	300,000	\$	300,000	

NIBLEY Expenses	Account Actual Budget Number FY 2013 FY 2014				Budget	Final Budget FY 2015
Studies	55-40-601	\$	-	\$	-	\$ _
West side well	55-40-750		100,890		300,000	300,000
Capital outlay - improvements	55-70-730		-		-	-
Debt service	55-40-810		-		-	-
Reserves	55-40-760		-		-	-
Transfer to water fund	55-40-910		-		-	-
Total Expenses		\$	100,890	\$	300,000	\$ 300,000
Surplus/(Deficit)		\$	29,460	\$	-	\$ -
Beginning Cash Balance (estimated)						\$ 324,521
Reserves (Appropriation of Fund Balance)						 (170,000)
Ending Cash Balance (estimated)						\$ 154,521

Park Impact Fees Budget for FY 2015

Nibley City - Parks Impact Fees FY 2014/2015 Budget

NIBLEY Revenues	Account Number	Actual Estimated Year-to-date Budget FY 2014 FY 2014		Budget	Final Budget FY 2015	
CIB grant	56-37-345	\$ -	\$	-	\$	-
Appropriation of fund balance	56-37-601	-		300,000		-
Interest earnings	56-37-610	-		-		-
Loan from Sewer impact fee	56-37-691	-		295,000		-
Park impact fees	56-37-790	257,100		225,000		290,000
Total Revenues		\$ 257,100	\$	820,000	\$	290,000

Expenditures	Account Number	Actual Year-to-date FY 2014		Estimated Budget FY 2014		Final Budget FY 2015	
Studies	56-40-601	\$ -	\$	-	\$	_	
Heritage park ball diamond	56-40-751	724		20,000		-	
Reserves	56-40-760	-		-		290,000	
Property purchase region park	56-40-755	464,349		800,000		-	
Total Capital Expenditures		\$ 465,073	\$	820,000	\$	290,000	
Surplus/(Deficit)		\$ (207,973)	\$	-	\$	-	
Beginning Cash Balance (estimated) Reserves (Appropriation of Fund Balance)					\$	342,890 290,000	
Ending Cash Balance (estimated)					\$	632,890	

Sewer Impact Fees Budget for FY 2015

Nibley City - Sewer Impact Fee Fund FY 2014/2015 Budget

Account Number		•		Budget		Final Budget FY 2015
57-37-345	\$	_	\$	_	\$	_
57-37-601	*	-	_	593,000	-	189,000
57-37-610		-		, -		1,000
57-37-790		118,400		86,000		110,000
	\$	118,400	\$	679,000	\$	300,000
	Number 57-37-345 57-37-601 57-37-610	Number 57-37-345 \$ 57-37-601 57-37-610	Number FY 2014 57-37-345 \$ - 57-37-601 - 57-37-610 - 57-37-790 118,400	Number FY 2014 57-37-345 \$ - \$ 57-37-601 57-37-610 - 118,400	Number FY 2014 FY 2014 57-37-345 \$ - \$ - 57-37-601 - 593,000 57-37-610 - - 57-37-790 118,400 86,000	Number FY 2014 FY 2014 57-37-345 \$ - \$ - \$ 57-37-601 - 593,000 57-37-610 - - - 57-37-790 118,400 86,000 -

NIBLEY Expenditures	Account		Actual Year-to-date FY 2014		Estimated Budget FY 2014		Final Budget FY 2015	
Studies	57-40-601	\$	-	\$	-	\$	-	
Loan to park impact fee fund	57-40-801		-		294,000		-	
Debt service	57-40-810		385,000		385,000		300,000	
Total Capital Expenditures		\$	385,000	\$	679,000	\$	300,000	
Surplus/(Deficit)		\$	(266,600)	\$	<u>-</u>	\$		
Beginning Cash Balance (estimated)						\$	909,448	
Reserves (Appropriation of Fund Balance)							(189,000)	
Ending Cash Balance (estimated)						\$	720,448	

Storm Water Impact Fees Budget for FY 2015

Nibley City - Storm Water Impact Fund FY 2014/2015 Budget



Basin Construction

Total Revenues

Account Number	Actual Year-to-date FY 2014	Estimated Budget FY 2014		
58-37-610	\$ -	\$	37,000	
58-37-990	-		-	
58-37-790	11,950		75,000	
	\$ 11,950	\$	112,000	

Final

Budget FY 2015

2,000

8,000

20,000

30,000

\$

Expenses	Account Number		Actual Year-to-date FY 2014		Estimated Budget FY 2014		Final Budget Y 2015
Heritage retention basin 2600 S Sunrise retention basin	58-40-620 58-40-625	\$	7,796 52,369	\$	26,000 86,000	\$	30,000
Reserves Total Capital Expenses	58-40-850	\$	60,165	\$	112,000	\$	30,000
Surplus/(Deficit)		\$	(48,215)	\$		\$	-
Beginning Cash Balance (estimated) Reserves (Appropriation of Fund Balance)						\$	12,692 (8,000)
Ending Cash Balance (estimated)						\$	4,692

Road Impact Fees Budget for FY 2015

Nibley City - Road Impact Fees Fund FY 2014/2015 Budget



Interest earnings Road impact fees **Total Revenues**

Account
Number
59-37-610

59-37-790

Actual		stimated		Final	
 Year-to-date FY 2014		Budget 'Y 2014	Budget FY 2015		
\$ -	\$	-	\$	-	
25,746		23,350		30,000	
\$ 25,746	\$	23,350	\$	30,000	

NIBLEY
Expenditures
Experiences

Transfer to general fund
Reserves **Total Capital Expenditures**

Surplus/(Deficit)

Account
Number
50 40 560

59-40-760 59-40-910

Actual Year-to-date FY 2014		Estimated Budget FY 2014		Final Budget FY 2015	
\$	21,326	\$	23,350	\$	23,350 6,650
\$	21,326	\$	23,350	\$	30,000
\$	4,420	\$	<u> </u>	\$	-

Beginning Cash Balance (estimated)
Reserves (Appropriation of Fund Balance)
Ending Cash Balance (estimated)

\$ 47,388 6,650 \$ 54,038

GLOSSARY OF NOTES REGARDING SPECIFIC LINE ITEMS IN THE BUDGET

Revenue

Taxes

10-31-110 Property Taxes — The estimated property tax revenue has been calculated after the rate and valuations were released by the County. The new revenue amount in the budget is based on the Certified Tax Rate of 0.001649. The practice of the city in the past has been to adjust the property tax rate every other year; however the council discussed last year that it would prefer to adjust the rate annually to maintain consistency. In an attempt to normalize the rate last year, the council lowered the rate to 0.001672 after the county/state certified it at 0.001703.

10-31-120 Delinquent Property Taxes – These are property taxes that were not paid during the year they were due but were received this year.

10-31-130 Sales Tax – Most of the revenue for this year is now posted, bringing the total received so far to almost \$400,000. Two additional months of revenue will still be posted, which should bring the revenue amount to the budgeted amount or beyond for this fiscal year.

10-31-140, 141,142, 143 Franchise Taxes – These are taxes paid by utility customers/companies for utilities operated in the city. Franchise fees are stable overall or slightly increasing.

10-31-150 Vehicle Taxes – These are the taxes the city receives from vehicle registrations of city residents' vehicles. It is a property tax.

10-31-160 Restaurant Taxes – This revenue, which has historically been referred to as restaurant taxes, is actually RAPZ Tax revenue and will be tracked in the RAPZ tax revenue account, 10-33-355. Some RAPZ tax revenue is provided to the city as a grant award, if we apply for and win the grant, and some is automatically distributed to the city based on our population, which is the amount previously shown in the account.

Licenses and Permits

10-32-210 Building Permits – We estimated building related revenues and expenditures last year based on 50 new homes being constructed. So far this fiscal year, there have been 81 total permits issued including 65 new home permits, 1 commercial permit and 15 others, such as basement finishes or outbuildings. We plan to increase anticipated revenue in the FY 14-15 budget based on increasing numbers of building permits. We are using 65 houses as a standard for budgeting purposes. The

building permit fee on a home averages more than \$1,100 per home. On top of the budgeted amount for home permits, an additional amount is being budgeted for all other permits as well.

10-32-220 Business Licenses – This revenue comes from fees paid by businesses operating in Nibley that pay for a business license. The business license fees are \$30 for a home-based business and \$150 for a commercial business. We currently have 104 home-based businesses and 23 commercial businesses.

10-32-250 Animal Licenses – Revenue in this account is generated by the payment of dog licenses. Dog license fees are \$15 or \$25 (unaltered dogs) and this revenue is used to pay for animal control services provided by the Sheriff's office. See expenditure account 10-54-360 for reference.

Intergovernmental Revenue

10-33-320 Grant – County – This account does not have a budgeted amount at this time however, City staff have applied for a park grant for transferred Land and Water Conservation Funds and will account for the money here later if awarded.

10-33-321 Grants -State – The City applied for a \$12,000 grant under UDOT's Safe Routes to Schools Program to build sidewalks on the east side of the 2600 S/SR165 intersection. This would require a 25% match, which is budgeted under the streets department at 10-60-590.

10-33-322 Children's Theater Grants – We anticipate receiving \$1,500 in revenue next year, including a \$500 RAPZ grant, if awarded, a \$500 Rocky Mountain Power Grant, if awarded and a \$500 Utah Arts Council Grant, if awarded.

10-33-323 Grant EDCU – City staff applied for and was awarded two matching grants from the Economic Development Corporation of Utah for Economic Development Marketing and Training. EDCU awarded grants for \$3,000 for marketing, and \$400 for training. For reference, the expense account is 10-43-341.

10-33-324 Grant-CCCOG – The city applied for and was awarded \$186,000 from the Cache County Council of Governments (CCCOG) last year for a grant to redesign the 3200 S/SR165 Intersection. See 10-60-618 for reference. The city applied for another \$200,000 this year for the 2600S/SR165 intersection project, see 10-60-620 for reference. Results on the second grant are forthcoming.

10-33-325 Grant-CMPO – The city applied for and was awarded a grant from the Cache Metropolitan Planning Organization for \$10,000 to update the general plan. See expenditure account 10-68-622 for reference.

10-33-345 CIB Grant – We anticipate applying for a \$10,000 grant to update the General Plan.

10-33-350 Class B&C Roads – this is the city's share of taxes from gasoline sales.

10-33-355 Grant-RAPZ - We received \$130,000 in grant funds last year and have spent these on the Heritage Park building the new baseball field. We applied for additional funds this year to complete Heritage Park, however the grant awards have not yet been announced. The award should be announced prior to finalizing the budget but we have budgeted \$50,000 at this point as a placeholder.

10-33-360 State Liquor Allotment – Funds should no longer be shown in this account as the funds are now sent directly to the Sheriff's office for liquor law enforcement. Our contract with the Sheriff dictates that these funds must go to their agency.

Charges for Services

10-34-410 Commications Center-Dispatch – This is revenue from a \$2 per residence per month charge to pay for the countywide dispatch center. It is passed on through 10-54-440.

10-34-410 County Radio Fee – This is the new \$1/residence/month fee approved Countywide this year to pay for support, replacement and maintenance of the countywide emergency radio system. See expenditure account 10-54-441.

10-34-420 P&Z Review Fee – Most of this revenue is from a \$25 planning review related to new business license applications, but it also includes planning reviews related to CUPs and accessory buildings.

10-34-422 Development Fees Reimbursement – these are fees paid by developers for engineering reviews etc. These fees are passed through to those professionals for services rendered.

10-34-430 Refuse Collection Charges – These are fees paid by residents for garbage, recycling and green waste collection services, which are then passed through to Logan City through expenditure account 10-62-320. We charge an extra 25 cents for our administrative fee. Logan has not increased the amount they charge for this service since 2006.

10-34-440 Soccer Field Use Charges – This is the fee the city charges soccer teams for field use.

10-34-442 and 443 Baseball and Softball – This is revenue from fees paid by participants. See expenditure accounts 10-69-510 &511 for reference.

10-34-460 General Parks & Bldg Fees – Revenue from park/pavilion rentals.

10-34-461 Community Center Rents - Revenue from council chambers rentals.

10-34-681 Variance Request – When a land use applicant has a request for a variance appeal, there is a \$75 fee for the hearing. These hearings have only occurred twice over the past 2 years. The cost for the hearing officer is \$150 for a hearing; however, the city only charges \$75 for an appeal hearing. Staff recommends increasing the fee to cover at least the cost of the hearing officer, if not also the cost of staff to prepare for and attend the hearing. This was last increased in early 2009.

Fines and Forfeitures

10-35-510 Fines – These are fines paid to the Nibley City Justice Court.

10-35-530 Court Mendon – This account will no longer be used because it is accounted for through the courts system.

Miscellaneous Revenue

10-36-610 Interest Earned – Interest earned on all fund balances of money held in interest bearing accounts. This is apportioned out once per year at the end of the fiscal year to each of the individual funds based on the percentage of the total fund balance.

10-36-660 Heritage Days revenue – Revenue generated through sponsorships and other Heritage Days activities.

10-36-661 Youth Council Revenue – Revenues generated by fundraisers by and donations to the youth council.

10-36-662 Nibley Royalty – Revenues generated through participation fees and donations.

10-36-665 Ball Field Sponsorship - New account to account for revenue from sponsorship banners on ball fields, \$225/sponsor, anticipate \$3,000.

10-36-671 Fuel Tax – Revenue from reimbursed fuel taxes originally paid when fuel is purchased by the city and later reimbursed by the state because the city is exempt from paying these taxes.

10-36-691 Land Leases – Revenue from rents paid by those using city-owned properties for farming.

10-36-693 Tree Board – Revenue from tree board grants and donations.

10-36-800 Recreation Grant – Account used for donations to recreation programs.

Contributions and Transfers

10-38-720 Road Impact Fee Fund – Funds transferred in to the General Fund from the Road Impact Fee Fund to reimburse the general fund for the 3200 S project which was constructed previously. The amount was changed from the first draft of the budget to match the amount that was budgeted for in the impact fee fund.

10-38-890 Appropriate-Fund Balance – This account is used to appropriate money from the General Fund balance of residual funds left over from previous years or for specific projects where funds are being carried over from a previous year to the current year. Some funds that are likely to need to be carried over this year are those for Road Maintenance, the River Project and Sidewalk Projects, due to the projects being ongoing and funds not yet being expended. This amount was adjusted from the last version and will likely be adjusted

Administrative Transfers

10-39-700, 701 and 702 - These are the amounts charged to the enterprise funds to reimburse the General Fund for services paid through the General Fund, such as administrative staff, personnel management, facilities, vehicles, clerical costs etc.

Department Expenditures

City Council

10-41-110 Salaries – Decreased amount based on Council direction to not increase stipends, which are currently \$600 per month for the Mayor and \$300 per month for councilmembers. The stipends have not been increased since 2006. It was proposed to increase the stipend based on the average of four local comparable cities, including Hyrum, Providence, North Logan and Smithfield. The average mayoral pay in those cities is \$889 per month. The average councilmember pay is \$412 per month. It was also being proposed that future increases be tied to the COLA given to employees.

10-41-130 Benefits – This account includes amounts paid for Federal Insurance Contributions Act (FICA) withholdings – Social Security & Medicare.

10-41-230 Travel – This account is for hotel costs, mileage reimbursement and per diem for meals not included at conferences.

10-41-240 Office Supplies – The current year budget on the last version showed \$3,000 in this column, however it should have been zero. That current year amount of \$3,000 should have shown in the column for 10-41-330 Education and Training.

10-41-280 Telephone – Due to the cities increasing dependence on electronic communication and document sharing, this is a new budgeted amount that is being proposed to provide the Mayor and Councilmembers with a telephone allowance based on the City's existing cell phone policy, which is currently \$60/month or \$720/year. It is being proposed to provide this stipend to the Mayor and councilmembers to provide for telephonic or electronic access for city governance purposes. Councilmembers would have the discretion to use the funds to purchase equipment, such as a smart phone, tablet, laptop or other computer that would be the property of the member and which could be used for business purposes. The member would also have the discretion to use the stipend for telephone service charges or data charges for such devices.

10-41-620 Mayor Discretionary – Funds over which the Mayor has discretion which can be allocated for needs related to city government.

Court

10-42-110 Salaries – Adjusting per annual changes. This account includes 65% of the court clerk's salary and funds for a court-night assistant clerk. This includes an increase in the Judges salary, as required by state law, of 4% to \$1,040 per month. The city must increase the pay of the judge at least as much as the average provided to other

employees. The judge's current pay is \$1,000 per month and it is recommended to be increased to \$1,030 per month, which is a 3% increase.

10-42-130 Benefits – adjusted based on premium/contribution changes and salary changes.

10-42-230 Travel – This account is for hotel costs, mileage reimbursement and per diem for meals not included at conferences. It is calculated higher this year as the Judge needs to attend a third conference each year for continuing education and the additional clerk needs to attend new training in the fall.

10-42-311 Prosecution – These are the funds paid to the Cache County Attorney's office for prosecution services.

10-42-320 Contracted Services - For witness fees and interpreter costs

10-42-330 Education & Training – This has been increased this year as the Judge will be attending three conferences per year and there will be an additional training for court clerk.

10-42-600 Court Mendon – This account will no longer be used because it is accounted for through the courts system.

10-42-610 Bailiff – Costs paid to Sheriff's office based on 4 times per month.

Administrative

Miscellaneous Changes – After further review, it was determined that a number of budget accounts in the administrative department would be more correctly categorized as Non-Departmental, which is budget Department 10-50. The following accounts were moved to that department 10-43-240 Office Supplies, 250 Equipment Maintenance, 270 Utilities, 440 Bank Charges, and 741 Computer Upgrades.

10-43-110 Salaries – Adjusting per annual changes - This category includes salaries for the city manager, 35% of the court clerk, the janitor, the assistant recorder, the front desk clerk, the treasurer, one vacant position and the accounts payable clerk. In March of this year, the City Council entered into a contract with the City Manager, which increased annual compensation from \$80,293 per year to \$83,000 per year effective July 1, 2014. The contract with the manager includes a 3% annual increase, capped at \$100,000, but does not provide for COLAs. Based on the current rate of pay, the cap would not be reached until the year 2021.

- **10-43-130 Benefits** adjusted based on premium/contribution changes and salary changes.
- **10-43-230 Travel** This account is for hotel costs, mileage reimbursement and per diem for meals not included at conferences.
- **10-43-240 Office Supplies** This includes utility billing printing and handling costs and Caselle's software used for billing, accounting, payroll, budget etc.
- **10-43-250 Equipment/Maintenance** Used for purchase and maintenance of office equipment.
- **10-43-270 Utilities** Utility costs for City Hall.
- **10-43-280 Telephone** Phone allowances for City Manager and Treasurer. This amount increased to \$2,200 from \$1,440 in the last version based on adding a phone/data allowance for one more employee, the assistant recorder.
- **10-43-300 Memberships and Dues** This includes membership dues for the Utah League of Cities and Towns, International City Managers Association, Utah City Managers Association, Utah Municipal Clerk's Association, the Cache Chamber of Commerce, the Lions Club and the Utah Association of Public Treasurers.
- **10-43-310 Professional Services** Includes funds for outside auditing and accounting services. Those services were previously paid for out of department expenditures but are now being more correctly classified as professional services.
- **10-43-341 Economic Development** This will be the account where the grant funds and matching funds from EDCU will be expended. See 10-33-323 for reference.
- **10-43-400 Department Expenditures** Departmental Expenditure accounts are for other expenditures related to the department that do not fit in other account categories.
- **10-43-440 Bank Charges** This includes Payment Tech, Xpress Bill Pay and B of U charges. The majority of these charges are credit card merchant fees charged to the city when customers pay by credit card.

Elections

10-47-310 Professional Services – The first draft of the budget recommended \$4,000 for the purchase of new voting booths. After consultation with the Cache County Clerk about voting booths, the clerk offered to allow Nibley City to use the county's voting booths free of charge when we have elections. Therefore, no funds need to be budgeted in this account this year.

Public Works

10-48-110 Salaries - Includes salary for the Public Works Director and new building inspector. This category also includes salaries for contracted Commercial Building Inspector.

10-48-130 Benefits – adjusting based on premium/contribution changes.

10-48-230 Travel - This account is for hotel costs, mileage reimbursement and per diem for meals not included at conferences.

10-48-257 River Repair – There is expected to be some ongoing expense in this account to be used to manage the river channel and keep debris from accumulating in the river. This is a requirement of the federal dollars used to repair the river, that the city maintain what was built. Although it is not expected that much maintenance will be needed this year, when the repairs were just made, staff recommends leaving funds in this account in case the plans for the debris basin are carried out. Approvals from state and federal agencies are still pending but should the debris basin be approved, Nibely City would participate in the cost of constructing it. However, these costs are expected to simply be a cash flow expense that is expected to be reimbursed to the city based on earned match already accrued by the city through previous work.

10-48-280 Telephone – Phone allowances for PW Director and Building Inspector, also in this category is the Data Plan for the Building Inspector.

10-48-310 Professional Services – to be used for surveying or other professional expenses.

10-48-370 Software – This is an ongoing yearly expense for software update and license for the Building Permit Program

10-48-514 Engineering Expense – This has been increased as we are having the Engineering Standards and Specs redone.

Non-Departmental

10-50-243 Stamps – We have changed the name of this account to Stamps from postage, to track postage costs for postage on mail sent from the office.

10-50-245 Utility Billing Postage – This is a new account created to track the costs of postage related to mailing out our utility statements each month through our utility billing vendor.

10-50-280 Telephone/Internet – Covers costs for internet and telephone for both offices.

10-50-510 Insurance – This covers the city's liability and vehicle insurances.

10-50-511 Building Lease – This is debt service paid through the Municipal Building Authority for payment on the bond for the new city hall. See account 20-30-500.

10-50-514 Engineering – This is where the majority of engineering costs are billed, however most of these costs are reimbursed by developers. This amount was adjusted down to \$1,500 based on an analysis of costs. The engineering costs in 10-68-514 were adjusted up because the analysis showed that most of these costs are actually related to planning and zoning issues.

10-50-517 Web Admin – fees for hosting and managing website

10-50-518 Information Technology – fees for IT, server, email, backup support etc.

10-50-520 Community Center – Expense related to repairs in the community center.

10-50-530 Newsletter – This is printed at Square One Printing and costs just over \$400 per month.

10-50-999 Contingency – This is an account for unassigned funds that can be used for other expenditures.

10-50-910 Transfer to Capital Projects – This is an account for funds that can be transferred into the Capital Projects fund for future construction projects.

Public Safety

10-54-110 Salaries – This is for Crossing Guard wages, adjusted per annual changes, and includes pay for 6 crossing guards. This amount was decreased slightly based on a review of actual costs.

10-54-320 Sheriff Contract Services – Contracted amount with County Sheriff for patrol services. Also includes public service, such as help with parades, and educational services provided in schools or to other community groups in the city. Since the initial presentation of the budget, the Sheriff's Office has provided new rates for services, which would increase the contract by \$3,300 next year.

10-54-331 – See account 10-33-360

- **10-54-340 Fire Protection** This is the contract with Hyrum City Fire Department. It increased yearly by \$2,719/year.
- **10-54-350 First Responders** The city's contribution to the First Responder Fund.
- **10-54-360 Animal Control** Sheriff's contract for 24/7 services. Since the initial presentation of the budget, the Sheriff's Office has provided new rates for services, which would increase the contract by \$1,200 next year.
- **10-54-440 Communication Center** 911 Dispatch Center Fee pass through of fees collected from each utility customer. After further analysis, this amount needs to be increased this year and next based on growth. Each new house adds an cost of \$24/year.
- **10-54-441 County Radio Fee** This is the new \$1/residence/month fee approved Countywide last year to pay for support, replacement and maintenance of the countywide emergency radio system. See revenue account **10-34-410**.

Streets

- **10-60-110 Salaries** This budget includes pay for 50% of one regular employee (BJ) and 33% of another regular employee (Brok), and one seasonal employee. Seasonal employee salary was previously paid out of Park's budget.
- **10-60-130 Benefits** adjusting based on premium/contribution changes
- **10-60-230 Travel** This account is for hotel costs, mileage reimbursement and per diem for meals not included at conferences.
- **10-60-250 Maintenance** used for repairs and maintenance of facilities associated with roads, such as curbs, gutters, sidewalks, signs, striping/markings etc. Not to be confused with account 610 below, which is pavement maintenance.
- **10-60-270 Utilities** Electricity costs for Crossing Guard Lights
- **10-60-275 Utilities—Street Lights** This cost runs about \$3,300/month for all of the street lights in the city.
- **10-60-280 Telephone** –Cell phone allowance for BJ (1/2=\$360) and Brok (1/4=\$120)
- **10-60-310 Professional Services** for professional services other than legal or engineering, such as surveying etc.

10-60-450 – **Snow Removal** – The new salt we are using enables us to not have to mix and lay sand. The salt is \$5400/ton and we anticipate needing 3 tons.

10-60-590 Sidewalk Projects – Carrying over balance from 2600 S project to next year in order to complete project to connect the sidewalk from the church on 2600 S to SR 165, in coordination with the High School construction project. Carry over balance will be \$15,000, which is the remaining balance from the an original \$40,000 for the project, plus \$16,000 to construct sidewalks on the east side of the intersection, assuming the UDOT grant applied for is approved. See revenue account 10-33-321 for reference.

10-60-610 - Road Maintenance -. Pavement maintenance funds. Carrying over balance remaining this year to do pavement maintenance next year of \$15,000 and next years, to be added to next year's normal budget of \$225,000. Funds are being carried over from the previous year because the contractor cannot do all of the work prior to July 1st.

10-60-611 Streetlights – We do not anticipate having to put any new lights in.

10-60-618 HWY 165/3200 S Redesign – These are the funds received through the CCCOG Grant for redesign study to realign the intersection.

10-60-619 ROW Acquisition 2600 S – \$10,000 has been budgeted for the potential need to acquire right-of-way on the north west corner of 2600 S and SR165 as part of the intersection improvement project. These funds are being budgeted in case there are insufficient funds in the remainder of the project to acquire this ROW. The city's agreement with the school district dictates that the city is responsible for the cost because it would be necessary due to betterments being asked for by the city – namely, adding an additional eastbound lane that was not required by the traffic study.

10-60-620 Hwy 165/2600 S Contribution – This is our City's contribution to Cache County School District for the intersection project, assuming the City is successful in securing the CCCOG grant. See 10-33-320 for reference.

Sanitation

10-62-310 Professional Services – for professional services other than legal or engineering, such as surveying etc.

10-62-320 Refuse Collection Services — Pass through to Logan City for garbage, recycling and green waste pick up. This amount was adjusted up in the current year budget and for next year after further analysis of actual costs. This amount goes up each year as more residents move in and request garbage collection services.

10-62-322 Recycle Site Upgrade – Re-budgeting \$20,000 to complete the project, which is in the design phase now. The project is likely to be completed early in the fiscal year if not by the end of this fiscal year. The project requires a redesign because Logan City has twice changed the size of bins used for cardboard and green waste in the past year. New bins will require different construction design/method and more concrete, which may increase the cost more than originally anticipated.

Shop Expenses

10-65-250 Vehicle Repair – this is the account from which repairs are paid for all vehicles in all departments.

10-65-251 Vehicle Fuel - this is the account from which fuel is paid for for all vehicles in all departments.

10-65-260 Maintenance – funds for maintenance of city buildings.

10-65-270 Utilities – Utility costs for Public Works buildings.

Planning & Zoning

10-68-110 Salaries – Adjusting per annual changes – this includes pay for the city planner and for planning and zoning commissioners. It is being proposed to increase the pay for commissioners from \$25 per meeting to \$50 per meeting which more accurately reflects the level of preparation and effort that goes into the work.

10-68-130 Benefits – adjusting based on premium/contribution changes

10-68-230 Travel – This account is for hotel costs, mileage reimbursement and per diem for meals not included at conferences.

10-68-280 Telephone -Cell phone allowance for City Planner

10-68-310 Professional Services - for professional services other than legal or engineering.

10-68-514 Engineering – See notes at 10-50-514 for reference. This amount was increased from \$1,500 based on an analysis of costs. The engineering costs were adjusted up because the analysis showed that most of these costs are actually related to planning and zoning issues.

10-68-311 Legal – This amount has been increased as Attorney will be reviewing all plans. Last year's expenses were high due to unforeseen expenses related to new developments, such as the Malouf development.

10-68-621 County Planning Assessment – Fees paid to Cache County of GIS and other planning assistance.

10-68-622 Planning Studies – We have changed the name to better fit the category. The city applied for a \$10,000 grant from the CMPO to update the General Plan, which was awarded. They city also plans to seek \$10,000 from the CIB for this purpose and may be required to match that with \$10,000 of our own for a total of \$30,000 available to update the General Plan.

Recreation

10-69-110 Salaries – Adjusting per annual changes

10-69-130 Benefits -for required benefits, SS, Medicare, workers comp

10-69-230 Travel – This account is for hotel costs, mileage reimbursement and per diem for meals not included at conferences.

10-69-248 Recreation Programs – To be used for new or additional program offerings, such as the Cache Valley Unplugged program.

10-69-249 Movie in the Park – The movie prices have increased slightly and this includes additional funds to purchase a new projector.

Parks

10-70-110 Salaries - Adjusting per annual changes. This includes pay for half of the salary for the Park Superintendent (Rod), salary for Skyler and three (3) seasonal employees

10-70-130 Benefits – adjusting based on premium/contribution changes

10-70-230 Travel – This account is for hotel costs, mileage reimbursement and per diem for meals not included at conferences.

10-70-250 Equipment/Maintenance - costs for maintenance of park equipment and facilities.

10-70-270 Utilities – costs for utilities at park facilities.

10-70-280 Telephone – Includes phone allowances for Rod and Skyler

10-70-415 Ball Field Sponsorship – New account - anticipated cost of sings is \$60 each.

10-70-695 Morgan Farm – Budgeting funds for minor repairs at farm.

10-70-700 Nibley Park SW Pipe – This is a new project to correct the problem being caused by storm drainage being dumped onto Nibley Park grass next to the volleyball court. The outflow causes soggy/muddy conditions and staff would like to remedy the situation by piping the water to another location.

10-70-910 Trans to Cap Imp – This is anticipated RAPZ revenue, assuming it is awarded by the County this year. It would be used for additional improvements at Heritage Park, such as a new sports court (Tennis/Basketball).

Library

10-71-480 Library Expenditure – contribution to Hyrum Library

Community Development

10-75-650 Hyrum Senior Center – Added \$1,000 contribution

10-75-652 Wildlife – this is the city's contribution to the Blacksmith Fork Wildlife Association.

10-75-653 Beginnings Monument – This is the city's contribution to the historical monument being planned for construction at Heritage Park. The city will make the contribution at such time as the project incurs expenses.

10-75-660 Heritage Days – Need to increase budget to account for sponsorship contributions and the increased expenses made possible by those contributions. The city contribution remains the same, at \$14,000, and expenditures will only exceed that amount insomuch as donations are received. The budgeted amount for the current year was changed in this manner as well.

10-75-666 Fair Booth – Recommend ending program due to lack of interest.

Municipal Building Authority

The Municipal Building Authority is a component unit of the city established to finance the construction of the new city hall in 2011. The original loan was \$850,000 from MBA Federally Taxable Lease Revenue Bonds. The bonds are paid with annual lease proceeds paid out of expenditure account 10-50-511. The bonds must be repaid by September 15, 2041 and bear an interest rate of 4%. There is still approximately \$820,000 owing on the bonds.

20-30-400 Interest Subsidy – These are funds received through a federal stimulus program as an interest subsidy.

20-30-500 Lease – This is the lease payment the city pays to the MBA.

20-40-810 Debt Service – This is the bond payment on the loan.

First Responder Fund

24-36-321 Cache County Grants – We anticipate receiving a County Grant of \$2,500

24-36-322 State Grants – We were put at the top of the list for this year, but we may not receive this grant in FY 15/16

24-36-601 Nibley Contribution and **24-36-602**— these amount were recalculated based on taking the total costs, minus grants funds, and then multiplying that number by 0.7566 for Nibley and 0.2434 for Millville, which are the population ratios for the cities. The Millville amount is then charged to that city.

24-40-110 Salaries and Wages – This is a stipend paid yearly to the volunteers, based upon the number of calls they go out on and trainings they attend.

24-40-230 Travel — This account is for hotel costs, mileage reimbursement and per diem for meals not included at conferences.

24-40-24 Equipment Supplies & Maint. – This account has combined 245, 400 into this account.

24-40-251, 253 & 510 Insurance – Fuel, repair and insurance for the ambulance

Capital Projects Fund

This fund is used to carry over budgeted amounts from the General Fund Departments that have been budgeted for Capital Projects that may carry over from one year to the next. For example, \$100,000 from the pavement maintenance program is being carried over to next year because it was not expended before the end of the fiscal year but will be expended in the next year.

45-38-700 Transfer from General Fund – this was originally set at \$145,000 to cover RAPZ funds and the Murray property payment, but it is being increased by \$435,000 to include the surplus transfer from the general fund and \$15,000 for streets.

45-40-733 Street Upgrades – We previously thought we would need to carry over more funds for road maintenance here, but the contractors have been able to do more than expected, so only \$15,000 needs to be carried over now. See 10-60-610 for reference.

45-40-999 Reserves – this amount reflects the surplus amount from this year and last.

Water Department

51-36-692 Water Share Rents – These are funds paid to the city for water shares the city is not using but is instead renting out to residents.

51-36-694 Water Valve Collar Fees – These are the fees paid by developers to reimburse the city for work done by public works staff to align water valve collars after construction.

51-37-601 Appropriate Fund Balance – These funds are previously appropriated well construction funds that are being carried over into the next fiscal year.

51-37-710 Water Charges – Budget \$600,000, based on projected sales based on past year.

51-37-750 – **Connection Fee** – This is a \$700 per connection to install meter. Budgeting at \$45,500 based on 65 houses

51-40-110 Salaries – Adjusting per annual changes. Includes pay for two full-time employees (Justin and Josh)

51-40-130 Benefits – adjusting based on premium/contribution changes,

51-40-230 Travel – This account is for hotel costs, mileage reimbursement and per diem for meals not included at conferences.

51-40-249 Water Meters – Budget for purchasing new meters

- **51-40-255 Maintenance** Funds for repairing and maintaining the water system
- **51-40-270 Utilities** Costs for electric utility charges for well pumps
- **51-40-280 Telephone** Josh and Justin cell phone allowance
- **51-40-300 Dues and Membership** This includes Rural Water Association membership
- **51-40-310 Professional Services** for professional services other than legal or engineering, such as surveying etc.
- **51-40-335 Water Share Assessments** Fees paid to the irrigation companies for water shares the city holds.
- **51-40-442 Water Testing** These funds are used for monthly testing of our culinary water to ensure the safety of the water.
- **51-40-443 Water Shares** We have been offered the opportunity to purchase 10 acre feet of water rights being sold by the LDS church at \$2,000 per share, which is an excellent price. The additional funds are for other shares that might become available during the year.
- **51-40-730 Capital Outlay Improvements** These are funds that will be necessary for water line upsizing. Sometimes the city will pay to upsize water lines in certain areas when we foresee that future needs will exceed what might be required for a specific development where a water line is already being installed.
- **51-40-746 Well Construction** These are well construction funds being carried over to this fiscal year.
- **51-40-810 Debt Service Principal** For principle on debt service on \$850K water bond. Changed debt service amount based on new payment to \$80,000.
- 51-40-820 Debt Service Interest Interest on debt service on \$850K water bond
- 51-40-910 Admin Charge to General Fund Based upon expenses in General Fund

Sewer Department:

52-38-345 CIB Grant – \$35,000 – This is to be carried over to next year's fiscal year as it is not expected to be received this fiscal year.

- **52-38-550 Millville Reimbursement** These are funds paid annually to Nibley from Millville to reimburse Nibley for Millville's share of the costs related to the initial construction of the sewer system.
- **52-38-694 Sewer Manhole Collar Fee** This is a fee developers pay the city for the city to finalize and level the collar around manholes after paying is done.
- **52-38-710 Sewer Service Fees** budgeting \$740,000 for next year based on actual receipts this year.
- **52-72-110 Salaries** Adjusting per annual changes. Includes pay for one full-time equivalent employee, half of two employees (Rod and Brok)
- **52-72-130 Benefits** adjusting based on premium/contribution changes
- **52-72-230 Travel** This account is for hotel costs, mileage reimbursement and per diem for meals not included at conferences.
- **52-72-255 Maintenance** Cost for cleaning and maintaining the sewer system. The department attempts to clean 1/3 of the system each year, so that the entire system is cleaned every three years. This amount will need to be increased over time as the size of the system increases.
- **52-72-275 Wastewater Treatment** This is the amount paid to Logan City for treatment of the wastewater we send to their lagoons.
- **52-72-280 Telephone** budget for cell allowance for half of Rod and half for Brok
- 52-72-330 Education and Training The current year budget incorrectly showed no money budgeted but it was previously budgeted at \$1,000 per year and has now been corrected.
- **52-72-635 Debt Service Reserves** These are funds mandated to be set aside by the terms of the sewer loan.
- **52-72-636 Sewer Reserve Fund** These are funds mandated to be set aside by the terms of the loan.
- **52-72-637 Repair and Replace Reserve** These are funds mandated to be set aside by the terms of the loan.
- **52-72-700 South End Sewer Study** The cities in the south end of the valley, including Providence, River Heights, Millville, Nibley and Hyrum, have been discussing potential options for wastewater treatment that should be studied as an alternative to contracting with Logan City for treatment. A number of the south end cities would like to

engage the services of an engineer to study the feasibility of those alternatives. Providence City is the lead agency on the study and expects the study might cost as much as \$60,000. Nibley City is budgeting \$20,000 to provide funds for potential contributions to that study.

52-72-730 Capital Outlay Improvements – these are funds budgeted to pay for the remainder of the sewer master plan study, if not completely paid for in the previous fiscal year.

52-72-810 Debt Service- principal – This is the portion of the payment on the sewer bond that is paid out of the sewer utility fund. Additional payments are made from the sewer impact fee fund. See 57-40-810 for reference.

52-72-910 Admin Charge to General Fund – Based upon expenses in General Fund.

Storm Water Utility Fund

53-37-345 CIB Grant –These are the CIB Grant funds for the Storm Water Master Plan, which is underway and should be completed in the middle of this year. The funds may need to be carried over to the next fiscal year if not expended this fiscal year.

53-37-411 Stormwater Inspection Fee – Fee paid by builders for inspection of their construction site.

53-37-694 Stormwater Manhole Fee - These are fees paid by developers to reimburse the city for work done by public works staff to align pavement to stormwater facilities after construction.

53-37-710 Utility Service Fees – Increasing Budget \$120,000 - ***Assumes monthly SW Fee INCREASE of \$0.25 to \$6.25** which was proposed to be done every year in the Capital Facilities Finance Plan completed last year.

53-40-110 Salaries – Adjusting per annual changes. Includes pay for half of one employee (BJ) and 25% of another employee (Brok).

53-40-130 Benefits – adjusting based on premium/contribution changes

53-40-230 Travel – This account is for hotel costs, mileage reimbursement and per diem for meals not included at conferences.

53-40-255 Maintenance- General – for repair and maintenance of stormwater facilities.

53-40-260 Canal Maintenance - \$3,500 was budgeted as the contribution to the Nibley Blacksmith Fork Canal Company for shared maintenance of stormwater facilities based on the planned agreement with the company.

53-40-280 Telephone – adding amounts for cell phone allowance for BJ (1/2=\$360) and Brok (1/4=\$90) budget \$500.00

52-40-730 Capital Outlay Improvements – these are funds budgeted to pay for the remainder of the stormwater master plan study, if not completely paid for in the previous fiscal year.

53-40-910 – **Admin Charge to General Fund** – Based upon expenses in General Fund.

Water Impact Fee Fund

55-37-601 – Appropriation of Fund Balance – This is the balance brought forward to contribute to the West Side Well project.

55-40-750 – West Side Well – These are the partial funds for the West Side Well

55-37-790 Water Impact Fees – Budget \$130,000 based on 65 homes at \$1,950 per home.

55-40-750 West Side Well –budget \$300,000 for well – we budgeted 200,000 last year but with another year of impact fees paid, we could now use more impact fees.

Park Impact Fee Fund:

56-37-691 Loan from Sewer Fund – This was budgeted last year to allow for a potential loan from Sewer Funds to assist in purchasing park property. It was not necessary and wasn't used and is not being budgeted for this year.

56-37-790 Park Impact Fees – Budget for \$290,000 based on new impact fee of \$4,500 x 65 houses

Sewer Impact Fee Fund

57-37-601 Appropriate Fund Balance – These are funds from the fund balance that are mature and must now be paid against the sewer loan, so they are being

appropriated out of fund balance to be paid. Impact fees must be expended within six years of collection.

57-37-790 Sewer Impact Fees – Budget to receive \$110,000 = 65 houses x \$1,725 impact fee

57-40-810 Debt Service Principal - We have been able to pay an additional \$300,000 on our Sewer Loan the past two years with impact fees that need to be spent. The new number for the current fiscal year, including that extra \$300,000 and the previously scheduled payment amount is now reflected as \$385,000.

Storm Water Fund

58-37-790 Basin Construction Fee – These fees come from developers paying their portion of the cost to build regional storm water basins.

58-40-625 Sunrise Ret Basin – Budgeting \$30,000 to finish this stormwater basin project, including landscaping.

Road Impact Fee Fund

59-37-790 Road Impact Fees – Budget to receive \$30,000 = \$467 impact fee x 65 houses.